

CONTENTS

	Page
Annual Report	1
Approval of the Annual Report and Financial Statements	15
Independent Auditor's Report	16
Consolidated Statement of Comprehensive Income	19
Consolidated Statement of Financial Position	20
Consolidated Statement of Changes in Equity	21
Consolidated Statement of Cash Flows	21
Statement of Significant Accounting Policies	22
Notes to the Consolidated Financial Statements	32
Further Information	59



1. Introduction

The City is a key driver of the economy, generating over

£85bn

in economic output annually, or 4% of all UK GVA. Yet, the City only accounts for 0.001% of the UK's size.



City's Cash is not a legal entity; it is a fund of the City of London Corporation (the City Corporation) that can be traced back to the 15th century and has built up from a combination of properties, land, bequests and transfers under statute since that time. Investments in properties, stocks and shares are managed to provide a return that:

- Enables the City Corporation to provide services (detailed in section 6) that are of importance to the City and Greater London as well as nationally and internationally.
- Maintains the asset base so that income will be available to fund services for the benefit of future generations.

The financial statements have been prepared in accordance with Financial Reporting Standard 102 as issued by the Financial Reporting Council. The City Corporation publishes the City's Cash Annual Report and Financial Statements and a City's Cash Overview every year to provide further transparency on its activities.

2. Administrative Details

Registered Address Guildhall, London, EC2P 2EJ Chief Executive The Town Clerk of the City of London

Treasurer The Chamberlain of London Solicitor The Comptroller and City Solicitor

Auditor Crowe U.K. LLP, 55 Ludgate Hill, London EC4M 7JW Bank

Lloyds Bank PLC

Fund Managers Ares Management LLC

Artemis Investment Management LLP

Baillie Gifford & Co

C WorldWide Fund Management SA Coller International Partners VII LP

Crestview Partners LLC

CQS

Environmental Technologies Fund Manager LLP

Exponent Private Equity LLP

Frontier Capital

IFM Global Infrastructure (UK) LP

Lindsell Train Ltd

M&G Investment Management Ltd

LionTrust Ltd

Natixis International Funds (Harris Associates)

New Mountain Capital LLC Pyrford International PLC

Ruffer LLP

SL Capital Partners LLP (a subsidiary of Aberdeen

Standard Life Investments group) Veritas Asset Management LLP

Warburg Pincus LLC

Wellington Management International

YFM Equity Partners Ltd

3. Other City of London Corporation Funds

This annual report and the financial statements only cover City's Cash. A second fund, City Fund, covers the City's activities as a local authority, police authority and port health authority. Its financial statements are published separately.

The City Corporation is also the sole trustee of Bridge House Estates (BHE), a long-standing charity which maintained the original London Bridge, funded by bridge taxes, rents and private bequests. BHE now maintains five bridges, Tower, London, Southwark, Millennium and Blackfriars. With effective management of the funds over the centuries, BHE's funding arm, City Bridge Trust, now distributes surplus income that is not required for the long-term management and protection of the five bridges.

The annual report and financial statements for BHE are also published separately.

The annual report and financial statements of City Fund and Bridge House Estates are available on the City of London Corporation's website at https://www.cityoflondon.gov.uk/about-us/budgets-spending.

There were

587,000

workers in the City of London in 2021, or 1 in every 54 British workers.

Financial and professional services account for over half of the City's workforce.

4. Corporate Strategy

The City of London Corporation's Corporate Plan provides the strategic framework for the delivery of our services. The <u>Corporate Plan 2018-23</u> is detailed below and a five year plan for 2024-29 is being developed.

Corporate Plan 2018-23 has three aims which will continue through 2024 to contribute to a flourishing society, support a thriving economy and shape outstanding environments - which in turn are broken down into 12 outcomes (shown below).



- 1. People are safe and feel safe.
- 2. People enjoy good health and wellbeing.
- 3. People have equal opportunities to enrich their lives and reach their full potential.
- 4. Communities are cohesive and have the facilities they need.



- 5. Businesses are trusted and socially and environmentally responsible.
- 6. We have the world's best legal and regulatory framework and access to global markets.
- 7. We are a global hub for innovation in finance and professional services, commerce and culture.
- 8. We have access to the skills and talent we need.



- 9. We are digitally and physically well-connected and responsive.
- **10**. We inspire enterprise, excellence, creativity and collaboration.
- 11. We have clean air, land and water and a thriving and sustainable natural environment.
- 12. Our spaces are secure, resilient and well maintained.

Our Corporate Plan provides the 'golden thread' enabling us to align everything we do to one or more elements of the Plan. Our corporate strategies, service level business plans, team plans and staff appraisal forms link to the aims and outcomes we have identified.

The City of London Corporation is the governing body of the Square Mile dedicated to a vibrant and thriving City, supporting a diverse and sustainable London within a globally successful UK. We aim to nurture a thriving, sustainable and connected city for all people who live, work and visit here. Some of our priorities and strategies that help deliver this ambition are:

- As a signatory to the UN Global Compact, the City of London
 Corporation supports the UN Sustainable Development Goals (SDGs). An
 Ethical Policy Statement sets out our commitment to treating people
 fairly, being transparent and honest, respecting human rights and the
 environment and complying with the law and regulation.
- The City of London Corporation aspires to be one of the most inclusive employers in the UK and an employer of choice. Its dedicated Equality Diversity and Inclusion (EDI) function covers workforce, service delivery, elected Member diversity, social mobility and other strategic EDI priorities. The Social Mobility Strategy 2018-28: aims to bridge and reduce social and economic divides that may be experienced by people during their lifetime, by maximising and promoting social mobility within businesses, organisations, central and local government and educational and cultural institutions.
- The new local plan, called City Plan 2040, and an Infrastructure
 Strategy, in development, will set out the City of London Corporation's vision, developed with stakeholder input, for how the Square Mile will develop and change up to 2040, and the utilities infrastructure it needs.
- Transport Strategy 2019-2044: provides a 25-year framework for future investment in and management of the City's streets, as well as measure to reduce the social, economic and environmental impact of motor traffic and congestion.
- **Destination City:** drives the Square Mile's recovery from the pandemic, enhancing its vibrancy, revitalising its streets, reinvigorating its businesses, and boosting its attractiveness to talent.
- Climate Action Strategy 2020-2027: commits the City of London Corporation to net zero emissions in its operations by 2027 and encourages others across the Square Mile to follow its lead by 2040.

- Competitiveness Strategy 2021-2025: aims to strengthen the UK's competitiveness as the world's leading global hub for Finance and Professional Services (FPS) to support a thriving economy.
- Helping start-up businesses and SMEs in the City through our Small Business Research & Enterprise Centre. A SME Strategy, in development, will aim to further strengthen the SME ecosystem and connect small businesses and institutions working with SMEs across the City.
- Engagement with Residents and stakeholders: a concerted campaign to ensure that we can reach more of our residents more easily, irrespective of where they live, with 8 resident meetings held each year, and wider activities to promote resident engagement.
- A new People Strategy for the City of London Corporation, will ensure that it can attract, develop and retain dedicated, capable and dynamic people, who work to deliver its Corporate Plan outcomes.

5. Governance Arrangements

Workforce

The City Corporation as a whole employs approximately 4,150 people in full and part-time positions across all its services. The make-up of the workforce is summarised below:

Gender: Declared disability:

Male: 49.08% Yes: 4.9%

Female: 50.92%

Age: Ethnicity:

Under 20: 0.65% White: 60.3% 21-30: 15.63% BAME: 18.3%

31-40: 23.73% Not Known: 21.4% 41-50: 23.90%

61 and over: 9.53%

51-60: 26.56%



Equality, diversity and inclusion

At the City Corporation, it is our vision to build and support strong, sustainable, and cohesive communities and develop a workforce that is diverse and representative of all sections of society. We will accomplish this by ensuring our policies, processes, service delivery and employment practices promote equality of opportunity, are inclusive and engender trust, not just because it will make our organisation stronger, but because it is the right thing to do.

In 2022, we launched the EDI Directorate to lead our corporate EDI function. In addition, the Policy and Resources Committee has oversight of the City of London Corporation's policies and practices in respect of equality, diversity, inclusion, and social mobility and other relevant legislation. This has been further supported through the establishment of the Equality, Diversity and Inclusion (EDI) Sub Committee.

Our EDI Sub-Committee and Policy & Resources Committee provide strategic direction on equality, diversity, and inclusion, and ensure compliance with the Public Sector Equality Duty contained in the Equality Act 2010. The City Corporation has increased its activity in the Equality, Diversity and Inclusion (EDI) over recent years, including setting up numerous staff networks and employee voice mechanisms for example, the Equality Representatives scheme. The City Corporation is committed to finding ways to ensure the organisation is inclusive and able to sustain a welcoming and safe environment where differences are celebrated and valued.

The quarterly update reports previously considered by the Corporate Services Committee, the EDI Sub-Committee, and the Policy & Resources Committee, along with further information on the City Corporation's Equality and Diversity strategy and objectives, and together with the Equality and Inclusion Annual Report, can be found on the website using the links below.

Corporate Services Committee -

https://democracy.cityoflondon.gov.uk/mgCommitteeDetails.aspx?ID=253.

Equality and Inclusion –

https://www.cityoflondon.gov.uk/about-us/plans-policies/equality-inclusion.

The City Corporation's budgets are managed by committees of the City Corporation, with membership of the committees drawn from the 25 Members of the Court of Aldermen and the 100 Members of the Court of Common Council. Members of the Court of Aldermen and Court of Common Council are elected by registered voters (both residents and businesses) within the City of London. In determining appointments to committees, the Court of Aldermen and Court of Common Council will take into consideration our EDI policy mentioned above as well as expertise and knowledge of the Aldermen and Members.

The decision-making processes and financial stewardship of the City of London Corporation are set out in Standing Orders and Financial Regulations respectively. The Standing Orders are available on the City Corporation's website at: https://democracy.cityoflondon.gov.uk/ecSDDisplay.aspx?NAME=Standing%20Orders&ID=645&RPID=0 and the Financial Regulations are available at:

https://democracy.cityoflondon.gov.uk/documents/s186795/APPENDIX%20B%20-%20Financial%20Regulations.pdf.

Details of our committees are available at https://democracy.cityoflondon.gov.uk/mgListCommittees.aspx?bcr=1.

Our risk management processes help us identify and manage the most significant risks to the organisation, by significant we mean those that could stop us achieving our strategic objectives or have a significant detrimental impact on the City of London Corporation. The Audit and Risk Management Committee monitors and oversees the City of London Corporation's risk management strategy and ensures that there is a satisfactory risk assurance framework in place. At an officer level, the Chief Officer Risk Management Group, a sub-committee of the Executive Leadership Board, meets every two months to review the City of London Corporation corporate and red departmental risk registers and ensure that the right risks and mitigations are being recorded and appropriately addressed. Cross-cutting corporate risk themes are also discussed at the City of London Senior Leadership Team meetings chaired by the Town Clerk and Chief Executive.

The Audit and Risk Management Committee also oversees the City's Internal Audit process, reviewing the findings of completed Audit work. The Internal Audit programme of work includes the systematic follow-up in respect of audit recommendations made; reporting on the effectiveness and timeliness of their implementation, in order to mitigate risks identified through Internal Audit reviews.

6. Activities of City's Cash

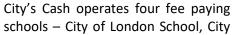
Investment funds allow the City Corporation to provide services that:

- Are of national benefit through its strategic aim to support and promote The City as the world leader in international financial and professional services.
- Are of importance to Greater London and its environs as well as to the City itself, for example: work in surrounding boroughs supporting education,

training and employment opportunities; numerous green spaces; wholesale markets providing fish (Billingsgate) and meat (Smithfield); 4 independent schools; sponsoring Academies across London; and the Guildhall School of Music & Drama (GSMD).

Education

Expenditure £109.9m, income £96.7m, net expenditure £13.2m (2021/22: expenditure £101.7m, income £86.2m, net expenditure £15.5m)





of London School for Girls, City Junior School (all in the Square Mile), and the City of London Freemen's School (in Surrey). They regularly feature among the UK's top performing schools. In each of these institutions, City's Cash provides academic bursaries, including matched funding for monies raised externally by the schools, to support able students from disadvantaged backgrounds.

The Guildhall School of Music & Drama is owned and managed by the City Corporation with funding from City's Cash. It is an internationally renowned conservatoire; based in the Barbican, it has over 900 students in higher education, drawn from nearly 60 countries around the world, and is currently regulated by the Office for Students (OfS), in line with other higher education institutions.

The City Corporation's Education Board is responsible for reviewing the Education Strategy and making recommendations to committees and the Court of Common Council (the City Corporation's main decision-making body) as appropriate on the delivery of the City Corporation's vision and strategic objectives in this area. The Board has responsibility for distributing funds allocated to it for educational purposes. In addition, it is responsible for the City Corporation's role as an Academy school sponsor.

Markets

Expenditure £47.3m, income £12.3m, net expenditure £35.0m (2021/22: expenditure £16.9m, income £11.0m, net expenditure £5.9m)

The City Corporation runs three wholesale food markets, two of which – Billingsgate and Smithfield



— are funded by City's Cash, with New Spitalfields Market being accounted for in the City Fund. Market tenants pay rent and service charges, which are calculated on a commercial basis. These charges cover the costs of operation, administration and those repairs which are attributable to the tenants. At Billingsgate, buyers can choose from the largest selection of fish in the UK and the market has an annual throughput of more than 22,000 tonnes. Meat has been bought and sold at Smithfield for over 800 years with around 150,000 tonnes of meat passing through its magnificent Grade II* listed surroundings each year. New Spitalfields Market is the largest horticultural market in the country, with a throughput of circa 850,000 tonnes of produce per annum.

A Strategic Review of the City's three wholesale markets began in 2018, and in 2022 the City Corporation approved the business case to move the three wholesale markets from their current locations to a single new site in Barking and Dagenham. In November 2022 a private bill was submitted to Parliament regarding the movement of Smithfield and Billingsgate Markets to the new site. This bill is being considered currently. Further work is being carried out regarding the movement of New Spitalfields Market.

Open Spaces (Natural Environment)

Expenditure £24.3m, income £8.1m, net expenditure £16.2m (2021/22: expenditure £24.1m, income £6.7m, net expenditure £17.4m)

The City Corporation is Trustee of 8 charities which manage and run open spaces across 11 London Boroughs and four District Councils. These charities, which include Hampstead Heath, Epping Forest, Highgate Wood, West Ham Park and Burnham Beeches, help shape outstanding environments by managing approximately 11,000 acres of historic, ecologically diverse open space. Every year millions of



people visit our open spaces. Some of the sites have been owned and managed since as far back as 1870 and, through its role as Trustee and principal funder of each charity, the City Corporation continues to enhance, protect and conserve these assets. All of the asset and activities of these charities are consolidated within the City's Cash accounts by virtue of this relationship between each charity and the City Corporation as Trustee.

The open spaces contribute to a sustainable London, providing environmental benefits through their effects on negating urban heat, offsetting greenhouse gas emissions and mitigating storm water damage. The charities manage areas which include internationally recognised Sites of Special Scientific Interest, Special Areas of Conservation and National Nature Reserves. They provide important ecosystems and wildlife habitats including rare and endangered species. The open spaces help people to enjoy good health and well-being enabling people to access nature, interact socially, relax or take part in a wide range of physical activities from swimming to football, golf to horse riding.

Within these charities there are outstanding heritage spaces and buildings, such as Kenley Airfield and the Pergola on Hampstead Heath, for people to experience and enjoy. Keats House is also a charity of which the City Corporation is Trustee (included within these accounts in full through its relationship with the City Corporation) and other assets like The Monument are managed by the City Corporation directly and funded through City's Cash. These assets showcase the nation's history and culture. Ancient woodlands, ponds and historic landscapes enable visitors to learn, discover and understand the value of our heritage and the natural environment.

City Representation

Expenditure £16.4m, income £2.1m, net expenditure £14.3m (2021/22: expenditure £15.1m, income £1.2m, net expenditure £13.9m)

This expenditure supports the City Corporation's core objective to promote UK-based financial services and related professional services at home and abroad. The Rt Hon Lord



Mayor heads the City of London Corporation and is also an international ambassador for the UK's financial and professional services sector. Together with other leading members of the City Corporation he makes sure that the City's interests are reflected in local and national policy. The Lord Mayor's overseas visits programme, that usually amounts to around 90 days abroad each year, fosters trade and develops relationships at the highest levels of government and industry.

Mansion House is the official residence of the Lord Mayor as the head of the City Corporation and the base for Mayoral activities. City's Cash funds official receptions, banquets, meetings and general hospitality carried out by the City Corporation (as well as the overall running costs of Mansion House and the team based there).

Other important responsibilities include support for the City Corporation's many and varied civic activities, maintaining the Mayoralty's close ties with livery companies and supporting responsible business and charitable organisations. The Lord Mayor is supported by two Sheriffs who are elected each year by the City Livery Companies. They advise the Lord Mayor on matters important to the City, help with hosting visiting dignitaries and occasionally travel with the Lord Mayor on his business visits. They also look after the Judges at the Old Bailey and make sure that the court's business runs smoothly.

The Remembrancer is one of the City Corporation's four Law Officers and is responsible for the maintenance and protection of the City's constitution. He is the City's Parliamentary Agent, the Parliamentary Agent for The Honourable The Irish Society and the City Corporation's Chief of Protocol. The Office acts as a channel of communication between Parliament and the City. In the contemporary context, this means day to day examination of Parliamentary business including examination of and briefing on proposed legislation and amendments to it, regular liaison with the Select Committees of both Houses and contact with officials in Government departments dealing with Parliamentary Bills.

The Remembrancer's Office also organises much of the hospitality referred to above including responsibility for the Lord Mayor's Banquet and elements of the Lord Mayor's Show Day at Guildhall and the Royal Courts of Justice. Income is generated from lettings at the Mansion House and the Guildhall.

Innovation and Growth

Expenditure £7.9m, income £0.7m, net expenditure £7.2m (2021/22: expenditure £7.5m, income £0.5m, net expenditure £7.0m)

Our Innovation and Growth team focusses on supporting a thriving economy. It works to strengthen the City's competitiveness and status as a world-class innovative place to do business, while enhancing the economic potential of London and the financial and professional services sector more widely.

Supported by overseas offices in Brussels, China and India paid for by City's Cash, it engages with decision-makers in the UK and abroad to ensure that City firms have the best legal and regulatory framework, as well as access to global markets. The Innovation and Growth team forms coalitions to drive the development of the innovative products and services which serve the needs of businesses and citizens, and champions action on key global trends and risks such as climate change. As an example, the team leads our ambitious Climate Action Strategy which aims to work closely with businesses and residents to reach net zero in the Square Mile by 2040.

The Lord Mayor and Chair of the Policy and Resources Committee lead international business delegations and host high-level visits from international partners in politics and business to promote export opportunities for UK financial and professional services firms and attract inward investment from global partner. To further maximise its impact, the Innovation and Growth team helps City firms access talent and skills and promote an environment where new businesses and approaches can flourish. It also makes the case for responsible business among City firms and spreads best practice as good business benefits the whole UK economy.

Management and Administration

Expenditure £9.9m, income £nil, net expenditure £9.9m (2021/22: expenditure £8.8m, income £nil, net expenditure £8.8m)

These costs primarily relate to support provided to Members and both central and service departments including an



apportionment of Guildhall Complex premises expenses; City's Cash external audit fees; treasury management; and depreciation charges in respect of the City's Cash share of capital projects relating to the Guildhall Complex, information systems and other corporate priorities.

Grants and Other Activities

Expenditure £30.1m, income £0.7m, net expenditure £29.4m (2021/22: Expenditure £30.0m, income £0.5m, net expenditure £29.5m)

A number of grants are made from City's Cash each year, through the Central Grants Programme, promoting initiatives across a wide range of charitable causes in London.

The Central Grants Programme has four City's Cash funding themes:

- Stronger Communities
- Enjoying Green Spaces and the Natural Environment
- Inspiring London through Culture
- Education and employment support

In addition, grants are made to emergency organisations to assist with the relief of national and international disasters. In 21/22 the City Corporation enacted a

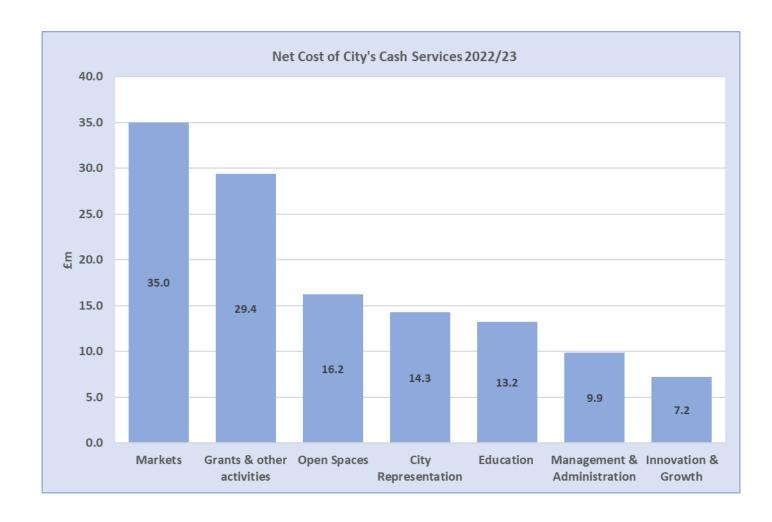
one-off Covid-19 recovery grant scheme to support businesses in the Square Mile to bounce back from the pandemic. This scheme totalled £10m and is largely the reason for the increased spend in this area in the prior year.

The City Corporation owns and maintains the Monument through City's Cash. This 202ft high building attracts over 200,000 visitors a year, braving its 311 steps to enjoy breath-taking views of the City and beyond. It was built between 1671 to 1677 and was designed by Sir Christopher Wren and Robert Hooke to commemorate the Great Fire of London in 1666.

7. Financial Review

The net cost of the services and activities funded by City's Cash in 2022/23 is shown opposite. The Consolidated Statement of Comprehensive Income shown on page 19 is summarised overleaf. This records an operating deficit of £335.3m (2021/22: operating surplus of £95.6m), which is £430.9m lower than the previous year and is comprised of a number of movements which are explained on page 12. After the operating deficit, the Statement records gains from the sale of fixed assets of £6.6m (2021/22: gain from the sale of fixed assets of £35.9m), loan financing costs of £10.5m (2021/22 £9.2m), a decrease in the deferred taxation liability against Barking Power Limited of £9.8m (2021/22: an increase of £15.8m) and an actuarial gain of £310.2m on defined benefit pension schemes (2021/22: an actuarial gain of £109.5m).

Overall, there was comprehensive expenditure of £19.2m for the year (2021/22: comprehensive income of £216.0m).



	2023 Income	2023 (Expenditure)	2023 Net income / (expenditure)	2022 Income Restated	2022 (Expenditure) Restated	2022 Net income / (expenditure) Restated	
	£m	£m	£m	£m	£m	£m	
Service / activity							
Education	96.7	(109.9)		86.2	(101.7)	(15.5)	
Investments - property and managed funds	66.0	(36.9)		65.4	(29.6)	35.8	
Markets	12.3	(47.3)		11.0	(16.9)	(5.9)	
Open Spaces	8.1	(24.3)		6.7	(24.1)	(17.4)	
City Representation	2.1	(16.4)		1.2	(15.1)	(13.9)	
Innovation and Growth	0.7	(7.9)		0.5	(7.5)	(7.0)	
Grants and other activities	0.7	(30.1)	(29.4)	0.5	(30.0)	(29.5)	
Management and Administration	-	(9.9)	(9.9)	-	(8.8)	(8.8)	
Net Pension Scheme Costs	-	(26.8)	(26.8)	-	(35.4)	(35.4)	
Operating deficit before gain / (loss) in fair value of investments*	186.6	(309.5)	(122.9)	171.5	(269.1)	(97.6)	
Gain / (loss) in fair value of:							
- property investments			(216.3)			124.2	
- non-property investments			3.9			69.0	
Operating (deficit) / surplus *			(335.3)			95.6	
Profit on sale of fixed assets			6.6			35.9	
Loan financing (costs)			(10.5)			(9.2)	
(Deficit) / surplus before taxation			(339.2)			122.3	
Taxation			-			-	
Deferred taxation			9.8			(15.8)	
(Deficit) / surplus before taxation			(329.4)			106.5	
Other comprehensive income							
Actuarial gain / (loss) on defined benefit pension schemes			310.2			109.5	
Total comprehensive (expenditure) / income			(19.2)			216.0	
rotal comprehensive (expenditure) / income			(19.2)			216.0	

^{*} Volatility in operating surplus or deficit for the financial year – FRS102 requires the gain or loss in fair value of property and non-property investments to be included in the Consolidated Statement of Comprehensive Income (page 19). This means that even relatively small movements in the markets from one year to the next can produce large volatility in the operating surplus or deficit in the Consolidated Statement of Comprehensive Income.

The adverse movement in the operating position of £430.9m, from a surplus of £95.6m in 2021/22 to a deficit of £335.3m in 2022/23, is largely due to:

- The fair value from property investments reducing from a gain of £124.2m in 2021/22 to a loss of £216.3m in 2022/23, an adverse movement of £340.5m. This loss reflects inflationary pressures against the backdrop of faltering economic growth and continued concerns over the cost of high energy costs, following the ongoing war in Ukraine. There is a risk that continued volatility, coupled with changes in debt costs, will have a direct impact on pricing as yields continue to evolve. There remains evidence of wide bid spreads, price renegotiations and transactions taking a long time to complete, which all add to the market dynamics. Additionally, there was also a substantial loss in the value of land at Barking Power Station.
- A decrease in net expenditure on education of £2.3m from £15.5m in 2021/22 to £13.2m in 2022/23. The decrease in expenditure has been primarily due increased income and expenditure related to the opening of the City Junior School in September 2022.
- Net expenditure on Markets increasing by £29.1m from £5.9m in 2021/22 to £35.0m in 2022/23 largely due to increased costs to facilitate the Markets Consolidation Programme.
- Net income relating to investments reducing by £6.7m, from £35.8m in 2021/22 to £29.1m in 2022/23, due to the ongoing redevelopment and refurbishment of investment properties across the portfolio, the continued move to turnover rents, and outstanding rent certificates. This has been offset by a reduction of £2.2m to the bad debt provision from £5.3m in 2021/22 to £3.1m in 2022/23 to reflect the decrease in outstanding debt compared to the prior year.
- A reduced gain in the fair value of non-property investments of £65.1m from £69.0m in 2021/22 to £3.9m in 2022/23. This decline in the value of the portfolio's investments has been directly impacted as a result of the Bank of England's tightening monetary policy in the latter part of the year

following the impact of the then Chancellor's mini-budget. Investment values have yet to recover following the downturn in financial markets but positive growth is anticipated during future periods.

 Net expenditure on Management and Administration increasing by £1.1m from £8.8m in 2021/22 to £9.9m in 2022/23 primarily due to increased support and governance costs.

Partly offset by:

- Net pension scheme costs decreasing by £8.6m, from £35.4m in 2021/22 to £26.8m in 2022/23. This is due to a decrease in service costs and a reduction in losses on settlements and curtailments due to a change in financial assumptions. Employers' contributions also decreased in year.
- A reduction in net expenditure on Open Spaces of £1.2m from £17.4m in 2021/22 to £16.2m in 2022/23, caused by a general increase in income from charges for use of facilities and licences, following a busy 2022 summer, in part due to good weather.

After the operating deficit of £335.3m (2021/22: surplus of £95.6m) there was a profit on the disposal of fixed assets of £6.6m (2021/22: profit of £35.9m), a reduction of £29.3m on the previous year. In addition, there were loan financing costs of £10.5m (2021/22: £9.2m), an increase of £1.3m on the previous year due to ongoing interest repayments as the full £450m loan the City Corporation has agreed to support the funding of the major capital projects it is undertaking was received in 2021/22.

Following the decrease in deferred taxation of £9.8m (2021/22: increase of £15.8m) relating to Barking Power Limited due to a fall in the value of the power station land and an actuarial gain on defined benefit pension schemes of £310.2m (2021/21: a gain of £109.5m), City's Cash reserves have decreased overall by £19.2m (2021/22: increase in reserves of £216.0m) from £2,845.4m to £2,826.2m.

City of London Pension Scheme

The estimated share of the net liability in the City of London Pension Scheme is included in the City's Cash accounts. The City's Cash share of the deficit is 46% (2021/22: 46%) which equates to £65.6m at 31 March 2023 (£349.0m at 31 March 2022).

City's Cash does not have an exclusive relationship with the City of London Pension Fund and the proportion of the Pension Fund relating to City Corporation employee members engaged on City's Cash activities is not separately identifiable.

However, although the Pension Fund net deficit cannot be attributed precisely between the City Corporation's three main funds, an apportionment of that deficit and inclusion in the respective balance sheets presents a fairer view of the funds' financial positions than if the deficit were to continue to be excluded. Accordingly, an apportionment has been made which is based on employer's annual contributions to the fund.

Further details of the City of London Pension Scheme can be found in note 18 to the financial statements.

Going Concern

The City Corporation considers City's Cash to be a going concern as set out in note b) of the Statement of Significant Accounting Policies.

Financial Commitments

The City Corporation has agreed a £50.0m contribution to Crossrail from City's Cash subject to the completion of the works; the timing of the payment has yet to be agreed. The agreement is an executory contract and therefore outside the scope of FRS102.

In addition, there are contractual commitments of £22.3m, this relates to £2.7m for the refurbishment of 213-215 Tottenham Court Road, £18.0m for the

decommissioning works at Barking Reach Power Station, and £1.6m for Smithfield Annexe refurbishment.

Events After the Reporting Date

There are no material events after the reporting date.

Explanation of the Financial Statements

City's Cash financial statements have been prepared in accordance with Financial Reporting Standard 102 (FRS102) as issued by the Financial Reporting Council and consist of the following:

- Consolidated Statement of Comprehensive Income showing all income available and all expenditure incurred;
- Consolidated Statement of Financial Position setting out the assets, liabilities and funds of City's Cash;
- Consolidated Statement of Changes in Equity which includes the profit or loss for the period together with other recognised gains and losses and reconciles to the total movement in reserves;
- Consolidated Statement of Cash Flows showing the movement of cash for the year; and
- Notes to the financial statements explaining the accounting policies adopted and explanations of figures contained in the financial statements.

The following separate entities have been consolidated with City's Cash accounts: Registered charities which are managed and funded by the City Corporation:

- Ashtead Common
- Burnham Beeches
- Epping Forest
- Hampstead Heath
- Hampstead Heath Trust
- Highgate Wood and Queen's Park Kilburn
- West Ham Park
- West Wickham Common, Spring Park Wood and Coulsdon and other Commons

- Sir Thomas Gresham Charity
- Keats House
- City Re Limited a wholly owned subsidiary company whose principal activity is to provide re-insurance protection. The company is a limited company, limited by shares and is incorporated in Guernsey, registration number 52816. The Directors' Report and Financial Statements have been prepared in accordance with The Insurance Business (Bailiwick of Guernsey) Law, 2002, FRS102 and FRS103 "Insurance Contracts" and are available at https://www.cityoflondon.gov.uk/about-us/budgets-spending/statements-of-accounts. The company allows the City to share in underwriting profits with a known capped downside financial risk of £250,000 per claim.
- Barking Power Limited (company registration number 02354681) and Thames Power Services Limited (company registration number 02624730) the Court of Common Council approved the purchase of these companies and the associated Barking Reach Power Station site, which was completed on 14 December 2018. The power station is not operational, and the City of London Corporation is remediating the site for future redevelopment. For this reason, the financial statements of Barking Power Limited and Thames Power Services Limited are prepared on a basis other than that of a going concern. However, the Directors of these two entities consider that no adjustments are required as a result of preparing the financial statements on a basis other than that of a going concern.

Disclosure of Information to the Auditor

At the date of approval of this report, the City Corporation confirms that:

- so far as it is aware, there is no relevant audit information of which the Auditor is unaware; and
- it has taken all the steps that it ought to have taken in order to make itself aware of any relevant audit information and to establish that the Auditor is aware of that information.

Responsibilities of the City of London Corporation for the Annual Report and Financial Statements

The City Corporation is responsible for preparing the Annual Report and Financial Statements for each financial year in accordance with applicable law and regulations. The City Corporation has elected to prepare the financial statements in accordance with the Financial Reporting Standard applicable in the UK and Republic of Ireland (FRS 102). The financial statements would not be approved by the City Corporation unless it is satisfied that they give a true and fair view of the state of affairs of the organisation and of the surplus or deficit of the organisation for that period. In preparing these financial statements, the City Corporation has:

- selected suitable accounting policies and then applied them consistently;
- made judgements and accounting estimates that are reasonable and prudent;
- stated whether applicable UK Accounting Standards have been followed, subject to any material departures disclosed and explained in the financial statements; and
- prepared the financial statements on the going concern basis.

The City Corporation is responsible for keeping adequate accounting records that are sufficient to show and explain the organisation's transactions and disclose with reasonable accuracy at any time the financial position of the organisation and enable it to ensure that the financial statements comply with applicable law and regulations. It is also responsible for safeguarding the assets of the organisation and hence for taking reasonable steps for the prevention and detection of fraud and other irregularities.

The City Corporation is responsible for the maintenance and integrity of the corporate and financial information included in its website.

Approval of the Annual Report and Financial Statements

At a meeting of the Finance Committee held at Guildhall on XX November 2023, the financial statements of City's Cash were approved on behalf of the Court of Common Council.

Henry Nicholas Almroth Colthurst Chairman of Finance Committee Randall Keith Anderson
Deputy Chairman of Finance Committee

Guildhall, London XX February 2024

INDEPENDENT AUDITOR'S REPORT TO THE CITY OF LONDON CORPORATION

Opinion

We have audited the financial statements of City of London Corporation (the 'Corporation') fund, City's Cash for the year ended 31 March 2023 which comprise the Consolidated Statement of Comprehensive Income, the Consolidated Statement of Financial Position, the Consolidated Statement of Changes in Equity, Consolidated Statement of Cash Flows and notes to the financial statements, including significant accounting policies. The financial reporting framework that has been applied in their preparation is applicable law and United Kingdom Accounting Standards, including Financial Reporting Standard 102 The Financial Reporting Standard applicable in the UK and Republic of Ireland (United Kingdom Generally Accepted Accounting Practice).

In our opinion the financial statements:

- give a true and fair view of the state of City's Cash's affairs as at 31 March
 2023 and of its surplus for the year then ended; and
- have been properly prepared in accordance with United Kingdom Generally Accepted Accounting Practice.

Basis for opinion

We conducted our audit in accordance with International Standards on Auditing (UK) (ISAs (UK)) and applicable law. Our responsibilities under those standards are further described in the Auditor's responsibilities for the audit of the financial statements section of our report. We are independent of City's Cash in accordance with the ethical requirements that are relevant to our audit of the financial statements in the UK, including the FRC's Ethical Standard, and we have fulfilled our other ethical responsibilities in accordance with these requirements. We believe that the audit evidence we have obtained is sufficient and appropriate to provide a basis for our opinion.

Conclusions relating to going concern

In auditing the financial statements, we have concluded that City's Cash's use of the going concern basis of accounting in the preparation of the financial statements is appropriate.

Based on the work we have performed, we have not identified any material uncertainties relating to events or conditions that, individually or collectively, may cast significant doubt on City's Cash's ability to continue as a going concern for a period of at least twelve months from when the financial statements are authorised for issue.

Our responsibilities and the responsibilities of the Corporation with respect to going concern are described in the relevant sections of this report.

Other information

The Corporation is responsible for the other information contained within the annual report. The other information comprises the information included in the annual report, other than the financial statements and our auditor's report thereon. Our opinion on the financial statements does not cover the other information and, except to the extent otherwise explicitly stated in our report, we do not express any form of assurance conclusion thereon.

Our responsibility is to read the other information and, in doing so, consider whether the other information is materially inconsistent with the financial statements or our knowledge obtained in the audit or otherwise appears to be materially misstated. If we identify such material inconsistencies or apparent material misstatements, we are required to determine whether this gives rise to a material misstatement in the financial statements themselves. If, based on the work we have performed, we conclude that there is a material misstatement of this other information, we are required to report that fact.

We have nothing to report in this regard.

Responsibilities of the Corporation

As explained more fully in the Responsibilities of the City of London Corporation for the Annual Report and Financial Statements as set out on page 14, the Corporation are responsible for the preparation of the financial statements and for being satisfied that they give a true and fair view, and for such internal control as the Corporation determine is necessary to enable the preparation of financial statements that are free from material misstatement, whether due to fraud or error.

In preparing the financial statements, the Corporation are responsible for assessing City's Cash's ability to continue as a going concern, disclosing, as applicable, matters related to going concern and using the going concern basis of accounting unless the Corporation either intend to liquidate City's Cash or to cease operations, or have no realistic alternative but to do so.

Auditor's responsibilities for the audit of the financial statements

Our objectives are to obtain reasonable assurance about whether the financial statements as a whole are free from material misstatement, whether due to fraud or error, and to issue an auditor's report that includes our opinion. Reasonable assurance is a high level of assurance, but is not a guarantee that an audit conducted in accordance with ISAs (UK) will always detect a material misstatement when it exists. Misstatements can arise from fraud or error and are considered material if, individually or in the aggregate, they could reasonably be expected to influence the economic decisions of users taken on the basis of these financial statements.

Details of the extent to which the audit was considered capable of detecting irregularities, including fraud and non-compliance with laws and regulations are set out below.

A further description of our responsibilities for the audit of the financial statements is located on the Financial Reporting Council's website at: www.frc.org.uk/auditorsresponsibilities. This description forms part of our auditor's report.

Extent to which the audit was considered capable of detecting irregularities, including fraud

Irregularities, including fraud, are instances of non-compliance with laws and regulations. We identified and assessed the risks of material misstatement of the financial statements from irregularities, whether due to fraud or error, and discussed these between our audit team members including internal specialists. We then designed and performed audit procedures responsive to those risks, including obtaining audit evidence sufficient and appropriate to provide a basis for our opinion.

We obtained an understanding of the legal and regulatory frameworks within which City's Cash operates, focusing on those laws and regulations that have a direct effect on the determination of material amounts and disclosures in the financial statements. The laws and regulations we considered in this context were the United Kingdom Accounting Standards (Financial Reporting Standard 102). We assessed the required compliance with these laws and regulations as part of our audit procedures on the related financial statement items.

In addition, we considered provisions of other laws and regulations that do not have a direct effect on the financial statements but compliance with which might be fundamental to City's Cash's ability to operate or to avoid a material penalty. We also considered the opportunities and incentives that may exist within City's Cash for fraud. The laws and regulations we considered in this context for the UK operations were General Data Protection Regulation (GDPR) and Health and Safety Legislation.

Auditing standards limit the required audit procedures to identify non-compliance with these laws and regulations to enquiry of the Corporation and other management and inspection of regulatory and legal correspondence, if any. We identified the greatest risk of material impact on the financial statements from irregularities, including fraud, to be within the timing of recognition of income and the override of controls by management. Our audit procedures to respond to these risks included enquiries of management, internal audit, legal counsel and the Audit & Risk Committee about their own identification and assessment of the risks of irregularities, sample testing on the posting of journals,

reviewing accounting estimates for biases, sample testing of income and reading minutes of meetings of those charged with governance.

Owing to the inherent limitations of an audit, there is an unavoidable risk that we may not have detected some material misstatements in the financial statements, even though we have properly planned and performed our audit in accordance with auditing standards. For example, the further removed non-compliance with laws and regulations (irregularities) is from the events and transactions reflected in the financial statements, the less likely the inherently limited procedures required by auditing standards would identify it. In addition, as with any audit, there remained a higher risk of non-detection of irregularities, as these may involve collusion, forgery, intentional omissions, misrepresentations, or the override of internal controls. We are not responsible for preventing non-compliance and cannot be expected to detect non-compliance with all laws and regulations.

Use of our report

This report is made solely to the Corporation, as a body, in accordance with the terms of our engagement letter date XXXXX. Our audit work has been undertaken so that we might state to the Corporation those matters we are required to state to them in an auditor's report and for no other purpose. To the fullest extent permitted by law, we do not accept or assume responsibility to anyone other than City's Cash and the Corporation as a body, for our audit work, for this report, or for the opinions we have formed.

[This report has not yet been signed] Crowe U.K. LLP Statutory Auditor London [Date]



Consolidated Statement of Comprehensive Income for the year ended 31 March 2023

	Notes	2023	2022 Restated
		£m	£m
•		LIII	LIII
Income		06.7	06.3
Education	1	96.7 66.0	86.2 65.4
Investments - property and managed funds			
Markets		12.3	11.0
Open Spaces		8.1	6.7
City Representation		2.1	1.2
Innovation and Growth		0.7	0.5
Grants and other activities		0.7	0.5
Total Income	1	186.6	171.5
Expenditure			
Education		(109.9)	(101.7
Investments - property and managed funds	2	(36.9)	(29.6
Markets		(47.3)	(16.9
Open Spaces		(24.3)	(24.1
City Representation		(16.4)	(15.1
Innovation and Growth		(7.9)	(7.5
Grants and other activities		(30.1)	(30.0
Management and Administration		(9.9)	(8.8
Net pension scheme costs	18c	(26.8)	(35.4
Total expenditure	2 to 4	(309.5)	(269.1
Operating deficit before (loss) / gain in fair value of investments		(122.9)	(97.6
(Loss) / gain in fair value of property investments	6	(216.3)	124.2
Gain / (loss) in fair value of non-property investments	8	3.9	69.0
Operating (deficit) / gain		(335.3)	95.6
Profit / (loss) on Sale of Fixed Assets		6.6	35.9
Loan financing costs	16	(10.5)	(9.2
(Deficit) / gain before taxation		(339.2)	122.3
Taxation	5	. ,	-
Deferred taxation	17	9.8	(15.8
(Deficit) / surplus for the year		(329.4)	106.5
Other comprehensive income			
Actuarial gain / (loss) on defined benefit pension schemes	18c	310.2	109.5
Total comprehensive (expenditure) / income for the year		(19.2)	216.0

All amounts relate to continuing operations. The notes on pages 32 to 58 form part of these financial statements.

2021/22 has been restated following the March 2022 pensions triennial funding valuation. Further details of this are stated in note 18.

Consolidated Statement of Financial Position at 31 March 2023

2023 2022 Notes Restated £m £m **Fixed Assets** Investment properties 2,112.9 6 1,917.7 329.7 296.2 Tangible assets 6 Heritage assets 7 182.0 181.8 8 977.2 990.6 Non-property investments Intangible assets 27.4 9 23.5 Long term debtors 10 7.4 7.7 **Total Fixed Assets** 3,437.5 3,616.6 **Current Assets** Stocks – finished goods 12 0.4 0.4 Short term Debtors 10 39.3 45.0 8 60.7 184.1 Non-property investments 28.8 20.1 Cash at bank and in hand 129.2 **Total Current Assets** 249.6 Creditors: amounts falling due within one year (88.8) (80.9)13 **Net Current Assets** 40.4 168.7 **Total Assets less Current Liabilities** 3.477.9 3.785.3 (82.0) (82.4)Deferred income 14 (2.4)Finance leases 15 (2.4)Long-term loans (449.0)(449.0)16 Provisions for liabilities 17 (52.7) (57.1)Net Assets excluding pension liability 2,891.8 3,194.4 Defined benefit pension scheme liability 18,19 (349.0)(65.6) 2,845.4 Net Assets 2,826.2 **Capital and Reserves** Operational Capital Reserve 329.8 296.3 182.0 Heritage Assets Reserve 181.8 Income Generating Fund 2,979.0 3,314.9 **Working Capital Fund** (149.6)(150.0)Loan Fund (449.0)(449.0)(65.6) (349.0)Pension Reserve **Total Capital Employed** 19 2,826.2 2,845.4

Approved for issue XX February 2024

Caroline Al-Beyerty, Chamberlain and Chief Financial Officer



Consolidated Statement of Changes in Equity for the year ended 31 March 2023

	2022		2023					
	Total £m	Operational Capital	Heritage Assets Reserve	Income Generating Fund	Working Capital Fund	Loan Fund	Pension Reserve	Total £m
Capital Employed brought forward 1 April	2,629.4	296.3	181.8	3,314.9	(149.6)	(449.0)	(349.0)	2,845.4
Total comprehensive income	216.0	33.5	0.2	(335.9)	(0.4)	0.0	283.4	(19.2)
Capital Employed carried forward 31 March	2,845.4	329.8	182.0	2,979.0	(150.0)	(449.0)	(65.6)	2,826.2

Consolidated Statement of Cash Flows for the year ended 31 March 2023

	Notes	2023 £m	2022 £m
Cash flows from operating activities:			
Net cash used in operating activities	20a	(66.7)	(103.1)
Cash flows from investing activities:			
Net dividends, interest and rents from investments		66.0	65.4
Cash taken from / (invested in) short term deposits		127.7	(168.2)
Proceeds from the sale of property, plant and equipment		6.6	58.3
Purchase of property, plant and equipment		(41.8)	(29.2)
Proceeds from sale of investments		153.6	113.8
Purchase of investment properties and other investments		(226.2)	(124.1)
Net cash used in investing activities		85.9	(84.0)
Cash flows from financing activities:	20b	(10.5)	190.9
Increase/(Decrease) in cash in the year		8.7	3.8
Change in cash and cash equivalents in the reporting period		8.7	3.8
Cash and cash equivalents at the beginning of the reporting period		20.1	16.3
Cash and cash equivalents at end of year	20c	28.8	20.1



The significant accounting policies applied in the preparation of these financial statements are summarised below. They have all been applied consistently throughout the year and to the comparative figures in dealing with items which are considered material in relation to the City's Cash financial statements.

a) Basis of Preparation

The City of London Corporation has chosen to prepare the City's Cash financial statements in accordance with Financial Reporting Standard 102 'The Financial Reporting Standard applicable in the UK and Republic of Ireland' (FRS 102) as issued by the Financial Reporting Council.

This Statement of Accounts is prepared for the City of London Corporation ("the City Corporation") only to the extent that it includes the economic activities such as education activities (operating 4 fee paying schools and The Guildhall School of Music & Drama); the operation of 3 wholesale food markets; managing and operating a number of open spaces across 11 London boroughs and 4 district councils; City of London representation; Innovation and growth activities; Management and administration activities; Grant making activities. Accordingly, the reporting entity, for the purpose of these accounts, is City's Cash which is a part of the City Corporation but is not in itself a legal entity. This means the legal party to transactions and balances relating to City's Cash is the City Corporation.

Assets, liabilities and transactions of the City Corporation are allocated to City's Cash and recognised in these financial statements where they relate to City's Cash's economic activities mentioned above. The basis of allocation of assets, liabilities and transactions to City's Cash (including income and expenditure) has been made on a consistent basis for many years and that basis is reported and explained in more detail within this statement of significant accounting policies, including accounting policy (z) Critical Accounting Judgements and Estimates, and within the notes to the consolidated financial statements where appropriate. The basis of allocations is periodically reviewed to confirm that this basis of allocating shared income and expenditure, and assets and liabilities, remain appropriate. The method of allocation applied to major classes of assets and liabilities, and income and expenditure, are explained within the separate accounting policies below.

b) Going Concern

In the opinion of the City Corporation, City's Cash is a going concern as it annually receives considerable income from its property and non-property investments. This income is considered in the context of a rolling medium-term (circa 4-5 years) financial forecast to ensure that services are affordable and sustainable. Cash and liquid investments are monitored and maintained at a level to ensure that sufficient resources are available to finance any in-year deficits. City's Cash activities are discretionary therefore provide flexibility to alter activities in line with resources available.

c) Consolidation

The City's Cash financial statements consolidate the financial results of the services provided directly, including ceremonial, schools and markets; City Re Ltd. a wholly-owned subsidiary of the City Corporation whose principal activity is to provide re-insurance protection and is included as part of management and administration activities in City's Cash; trust funds in respect of seven open spaces, the Sir Thomas Gresham Charity, Keats House; and Barking Power Limited and Thames Power Services Limited. The latter two companies represent a power station that is located on a site which the City Corporation intends to remediate and decontaminate for future redevelopment and is part of City's Cash innovation and growth activities. In the case of charities and trusts, the rationale for consolidation is that the City Corporation is the sole Trustee and thereby exercises operational control over their activities, but specifically through its City's Cash fund due to this fund providing the majority of each charity's funding.

d) Income and Expenditure

City's Cash financial statements include only those activities of the Corporation relating to its services as set out paragraph (a). The majority of City's Cash's income generated from services relates specifically to City's Cash's defined activities. Similarly, some expenditure incurred relates to defined City's Cash activities. However, the Corporation also incurs central running costs for staff and overheads for all Funds and an appropriate allocation of these costs is charged to each fund. The principal basis of allocating these costs include an estimation of time spent by staff on the activities of each fund and the other running costs and overheads are allocated by reference to the floor space used by staff supporting the activities of each Fund.

The accounts of City's Cash are maintained on an accrual basis. Consequently, activity is accounted for in the year that it takes place, not simply when cash payments are made or received. In particular:

- Revenue from the sale of goods is recognised when the significant risks and rewards of ownership are transferred to the purchaser and it is probable that economic benefits or service potential associated with the transaction will flow to City's Cash. This is usually at the point the purchaser has signed for the delivery of the goods.
- Revenue from education is recognised in the Statement of Comprehensive Income when City's Cash is entitled to the income, which is the period in which the student is studying. Tuition fees received in advance of the financial year are deferred in the Statement of Financial Position. Where the amount of the tuition fee is reduced by a discount, income receivable is shown net of the discount. Non-refundable payment such as application fee and registration fees are recognised when received.
- Rental income is recognised on a receivable basis and at the date stated on the lease terms. Rent received in advance of the financial year are deferred in the Statement of Financial Position.
- Investment income and income from other provision of services is recognised on the Statement of Comprehensive Income on a receivable basis.
- Whether paid on account, by instalments or in arrears, government grants and third party contributions and donations for purposes other than capital expenditure (see note 1 Income) are recognised as income at the date that the conditions of entitlement to the grant/contribution are satisfied, when there is reasonable assurance that the monies will be received and the expenditure for which the grant is given has been incurred. Where a grant or contribution has been received but the conditions of entitlement have not been satisfied, the grant or contribution is treated as a receipt in advance. Supplies are recorded as expenditure when they are consumed where there is a gap between the date supplies are received and their consumption, they are carried as stocks on the Balance Sheet.
- Expenses in relation to services received (including services provided by employees) are recorded as expenditure when the services are received rather than when payments are made.

- Interest receivable on investments is accounted for as income on the basis of the effective interest rate for the relevant financial instrument rather than the cash flows fixed or determined by the contract.
- Where revenue and expenditure have been recognised but cash has not been received or paid, a debtor or creditor for the relevant amount is recorded in the Balance Sheet. Where debts may not be settled, the balance of debtors is written down and a charge made to revenue for the income that might not be collected.
- Financial assets are derecognised when the contractual rights to the cash flows from the assets expire, or when City's Cash has transferred substantially all the risks of and rewards of ownership. Financial liabilities are derecognised only once the liability has been extinguished through discharge, cancellation or expiry.
- Finance costs consist of the interest payable on borrowings.

e) Deferred Income

Lease premiums relating to operating leases are treated as deferred income and released to revenue over the life of the lease (see note n: Leases).

f) Tangible Fixed Assets – Operational Properties, Infrastructure, Vehicles, Plant and Equipment

These are assets held and used for the direct delivery of services. They are carried at historic cost* less depreciation on a straight-line basis to write off their costs over their estimated useful lives (*this only includes assets acquired since 2000 as earlier historic cost information is not available). Depreciation is charged from the year following that of acquisition. Where the effects of major additions and disposals in the year are material, depreciation charges will be adjusted accordingly. Land is not depreciated.

Typical asset lives are as follows:

Buildings and any other component elements within 10 to 50 years those buildings

Plant and machinery (including the following):

Plant 10 to 20 years
Furniture and equipment 3 to 15 years
Vehicles 3 to 10 years

Assets costing less than £50,000 are generally charged to the Consolidated Income and Expenditure Account in full in the year of purchase, although assets which cost less than £50,000 individually may be grouped together and capitalised.

g) Tangible Fixed Assets - Freehold investment properties

These are assets held to earn rental income and/or for capital appreciation which are revalued annually to fair value as at 31 March. City's Cash Investment Property valuation was £1,917.7m at 31 March 2023 (2021/22: £2,112.9m). Gains or losses arising from changes in the fair value of investment property are included in the Consolidated Statement of Comprehensive Income.

De-Recognition

The carrying amount of an item of property, plant and equipment is derecognised:

- on disposal, or
- when no future economic benefits or service potential are expected from its use or disposal.

The gain or loss arising from de-recognition of an asset is the difference between the net disposal proceeds, if any, and the carrying amount of the asset. The gain or loss arising from de-recognition of an asset is included in the Consolidated Statement of Comprehensive Income.

h) Assets under construction

Payments made to contractors for works completed to date are included within fixed assets pending the asset being recognised as operational. No depreciation is charged on such assets.

i) Impairments

An impairment loss arises if the carrying amount of an asset exceeds its recoverable amount. This could be caused by such factors as a significant decline in an asset's value during the period (i.e. more than expected as a result of the passage of time, normal use or general revaluation), evidence of obsolescence or physical damage of an asset, a commitment to undertake a significant reorganisation, a significant adverse change in the statutory or other regulatory environment or restitution of heritage assets if found to have been previously

stolen. An annual assessment takes place as to whether there is any indication that property assets may be impaired.

An impairment loss on investment property is treated as a revaluation movement which is included in the Consolidated Statement of Comprehensive Income. An impairment loss on operational assets or heritage assets is recognised in the Consolidated Statement of Comprehensive Income. The reversal of an impairment loss on operational or heritage property, previously recognised in the Consolidated Statement of Comprehensive Income, will not exceed the carrying amount that would have been determined had no impairment loss been recognised for the asset in prior years.

j) Heritage Assets

City's Cash heritage assets largely comprise art and sculpture treasures are accounted for at cost less impairments, or where cost cannot be readily identified, on the basis of available information, as a proxy for cost.

As heritage assets have indeterminate lives and potentially high residual values, no depreciation is charged. All expenditure on subsequent preservation, conservation, accessibility, etc. is charged directly to the Consolidated Statement of Comprehensive Income.

k) Financial Assets and Liabilities

Financial instruments are classified as either 'basic' or 'other' in accordance with Chapter 11 of FRS102. Basic financial instruments included cash, debtors and creditors, and investment in non-derivative financial instruments, any other financial instrument other than those listed are classified as 'other'. All financial instruments held by City's Cash are basic financial instruments.

l) Non-Property Investment Assets

Non-property investment assets are held in accordance with the investment policy set by the City of London Corporation. FTSE 100 Company investments are valued at the Stock Exchange Trading System (SETS) price at close on 31 March of the relevant year. Other quoted investments are valued at the middle market price at the close of business on 31 March. Unquoted investments consist of

private equity and infrastructure funds. Private equity funds are valued based on comparable valuation of similar companies in accordance with international private equity valuation guidelines, and infrastructure funds are valued based on discounted cashflows applied to equity and debt instruments.

Short term non-property investments are investment held with maturity dates less than one year and are mainly held as part of the portfolio strategy i.e. the fund manager usually holds a level of cash as a part of their short-term strategy. They are not held as short-term commitments i.e. they are not normally held for any pending trades and are not held as a part of the long term holding timeline.

In respect of short term investments and cash, whilst each fund, including City's Cash, maintains a cash book for its own cash transactions and balances, the cash balances are pooled across the City Corporation for treasury management purposes. Cash balances either held in the City Corporation's bank accounts or invested are allocated to City's Cash in proportion to its cash book share of cash balances and short term investments. Investment income on cash balances and investments are allocated to the City's Cash based on the share of the City's Cash cash book of the total cash balances and investments.

Non-property investment assets have been accounted for at 'fair value through the statement of comprehensive income'.

Income generated by non-property investment assets remains within the fund to be reinvested, with City's Cash drawing down income (realising gains or losses) as required. As a consequence, the operating surplus or loss within the Consolidated Statement of Comprehensive Income includes the gain or loss in fair value on all non-property investments.

m) Intangible Assets

Intangible assets comprise:

 Goodwill on the purchase of Barking Power Limited and Thames Power Services Limited, which is recognised as the excess of the cost of their acquisition over the net amount of its identified assets and liabilities. The purchase goodwill is gain from the land value of the power station sites, which has unlimited useful economic life, FRS102 requires this kind of

- goodwill to be amortised over 10 years, which is the maximum useful economic life of these assets under the standard.
- Computer systems and software licences which are capitalised at cost and reflected within the financial statements at amortised historic cost. Amortisation is calculated by allocation of the balance sheet value of the asset, less any residual value, to the periods expected to benefit from its use on a straight-line basis over 3 to 7 years. Amortisation charges are charged to service revenue accounts.

n) **Leases**

Leases are classified as finance leases when substantially all the risks and rewards of ownership are transferred to the lessee. All other leases are classified as operating leases.

Finance Leases

City's Cash as Lessee

The City of London recognises property, plant and equipment held under finance leases as assets at the commencement of the lease at amounts equal to its fair value and, where material, liabilities at the lower of the present value of the minimum lease payments or the fair value of the property. The asset recognised is matched by a liability for the obligation to pay the lessor. Minimum lease payments are apportioned between a finance charge (interest) and a reduction of the outstanding liability. The finance charge element is allocated to revenue and is calculated so as to produce a constant periodic rate of interest on the remaining balance of the liability. Where liabilities are immaterial, a liability is not recognised, and the full rental is charged to revenue over the term of the lease.

City's Cash as Lessor

Amounts due from lessees under finance leases are recorded in the Consolidated Statement of Financial Position as a debtor at the amount of the net investment in the lease. The lease payments receivable is apportioned between repayment of the debtor and finance income. The finance income is credited to revenue and calculated so as to give a constant periodic rate of return from the net investment. The asset is written out of the Consolidated Statement of Financial Position as a disposal. A gain, representing the net investment in the lease is credited to

income and the difference shown as a gain or loss on disposal. Where the lessee acquires the asset through payment of a premium at the commencement of the lease, this is included as a capital receipt and there is no remaining finance lease asset.

Operating leases

City's Cash as lessee

Rentals payable are charged to revenue on a straight-line basis even if the payments are not made on such a basis unless another systematic and rational basis is more representative of the benefits received.

City's Cash as lessor

Assets subject to operating leases are included in the Consolidated Statement of Financial Position according to the nature of the assets. Rental income from operating leases, excluding charges for services such as insurance and maintenance, are recognised on a straight-line basis over the period of the lease, even if the payments are not received on this basis (e.g. due to lease incentives, premiums, etc), unless another systematic and rational basis is more representative of the time pattern in which the benefits derived from the leased asset are diminished.

Grants of long leases

The City Corporation in some instances grants leases of land and buildings in excess of 100 years. On inception of the lease an assessment is made whether the lease is in substance for the use of the premises for the majority of its useful life, in which case the lease is classified as a finance lease, or a right to occupy land (commonly where the site is redeveloped) in which case the lease is classified as an operating lease.

Lease Incentives

Benefits received and receivable as an incentive to sign a lease are spread on a straight-line basis over the lease term in accordance with FRS102.

o) Contingent Liabilities

A contingent liability is a possible obligation that arises from past events and whose existence will be confirmed only by the occurrence or non-occurrence of one or more uncertain future events not wholly within the control of the City. Contingent liabilities are assessed continually to determine whether an outflow of resources embodying economic benefits or service potential has become probable. If it becomes probable that an outflow of future economic benefits or service potential will be required for an item previously dealt with as a note to the accounts, a provision is recognised in the financial statements for the period in which the change in probability occurs (except in circumstances where no reliable estimate can be made). Where a contingent liability exists, but a reliable estimate cannot be made, a note is disclosed in the accounts unless the possibility of an outflow of resources embodying economic benefits or service potential is remote.

p) **Loans**

Loans to City's Cash are recognised in the Statement of Financial Position initially at fair value less loan transaction costs which are capitalised to the loan account. Using the amortised cost and effective interest method, loan transaction costs and interest are allocated to the Consolidated Statement of Comprehensive Income over the life of the loan.

q) **Provisions**

Provisions are made where an event has taken place that gives the City a legal or constructive obligation that probably requires settlement by a transfer of economic benefits or service potential, and a reliable estimate can be made of the amount of the obligation. For instance, the City may be involved in a court case that could eventually result in the making of a settlement or the payment of compensation. Provisions are charged as an expense to the Consolidated Statement of Comprehensive Income in the year that the City becomes aware of the obligation and are measured at the best estimate at the balance sheet date of the expenditure required to settle the obligation, taking into account relevant

risks and uncertainties. When payments are eventually made, they are charged to the provision carried in the Consolidated Statement of Financial Position. Estimated settlements are reviewed at the end of each financial year — where it becomes less than probable that a transfer of economic benefits will now be required (or a lower settlement than anticipated is made), the provision is reversed. Where some or all of the payment required to settle a provision is expected to be recovered from another party (e.g. from an insurance claim), this is only recognised as income for the relevant service if it is virtually certain that reimbursement will be received if the City settles the obligation.

r) Cash and cash equivalent

Cash and cash equivalent comprises funds repayable to the City Corporation without penalty on notice within 24 hours, less cheques and BACS payments issued but not presented, and investments with maturity of three months or less.

s) Stocks of Finished Goods

Stocks of finished goods are valued at the lower of cost or net realisable value.

t) Pension Costs

Non-Teaching Staff

The City Corporation operates a funded defined benefit pension scheme for its staff employed on activities relating to its three funds (i.e. City Fund, City's Cash and Bridge House Estates). The scheme is based on final salary and length of service on retirement. Changes to the Scheme came into effect from 1 April 2014 and any benefits accrued from this date will be based on career average revalued earnings, with various protections in place for those members in the Scheme before the changes took effect.

The Pension Fund is the responsibility of the City of London as a whole, which is one employer, and not the responsibility of any of its three funds. City's Cash does not have an exclusive relationship with the City of London Pension Fund. Although the proportion of the Pension Fund that relates to City Corporation employee members engaged on City's Cash is not separately identifiable, a share of the total Pension Fund net deficit has been allocated to City's Cash based on a three year average of the percentage of employer's pension contributions paid into the Fund by City's Cash as a proportion of total employer's contributions paid.

For the defined benefit scheme, the amounts charged in expenditure are the current service costs and gains and losses on settlements and curtailments. They are included as part of staff costs. Past service costs are recognised immediately in the Consolidated Statement of Comprehensive Income if the benefits have vested. If the benefits have not vested immediately, the costs are recognised over the period until vesting occurs. The interest cost and expected return on the assets are shown as a net amount of other finance costs or credits adjacent to interest. Actuarial gains and losses are recognised immediately in other recognised gains and losses.

The assets of the scheme are held separately from those in City's Cash and are invested by independent fund managers appointed by the City Corporation. Pension scheme assets are measured at fair value and liabilities are measured on an actuarial basis by a qualified actuary using the projected unit method and discounted at a rate equivalent to the current rate of return on a high quality corporate bond of equivalent currency and term to the scheme liabilities. The resulting defined benefit asset or liability is presented separately after net assets on the face of the Consolidated Statement of Financial Position.

As an employer participating in the Scheme, the City Corporation's estimated share of the net deficit is the responsibility of the City Corporation as a whole. The Corporation and its three funds have a policy in place to share the net defined benefit cost of the pension fund across the three funds. As such City's Cash recognises the apportioned net defined benefit cost along with a share of scheme assets and scheme liabilities.

Pension Costs – Teachers

The payment of pensions to former teachers is the responsibility of the Teachers' Pension Scheme (the Scheme). Consequently, teachers' pension fund contributions, together with the employer's contributions, are paid by the City of London to the Scheme. The Scheme is a multi-employer defined benefit statutory scheme administered in accordance with the Teachers' Pension Scheme Regulations 2014.

The Scheme is funded on a notionally funded basis – no actual assets back the liabilities but a notional Fund is constructed for the purposes of setting employer

contributions. Contributions are set every four years as a result of the actuarial valuation of the Scheme by the Government Actuary's Department on behalf of the Secretary of State.

As it is not possible to identify the assets and liabilities at individual employer level, this scheme has been accounted for as a defined contribution scheme where employee and employer contributions are accounted for only.

u) Statutory Deductions from Pay

The City of London Corporation accounts centrally for salary and wage deductions. Consequently, the City's Cash accounts treat all sums due to the HMRC as having been paid.

v) Foreign Currencies

Transactions in foreign currencies are recorded using the rate of exchange ruling at the date of the transaction. Monetary assets and liabilities denominated in foreign currencies are translated using the rate of exchange ruling at the Consolidated Statement of Financial Position date and the gains or losses on translation are written on / off to revenue account.

w) Tax

The City of London Corporation is a single legal entity and legislation treats it as a local authority for tax purposes. VAT is recovered from HMRC on supplies received and paid to HMRC on supplies made. All transactions are therefore included without VAT. The City of London Corporation is exempt from income and corporation tax.

City Re Limited, a wholly-owned subsidiary of the City of London Corporation in its City's Cash capacity, conforms to the tax requirements for Guernsey companies.

Barking Power Limited and Thames Power Limited are both subject to corporation tax, which comprises current and deferred tax. Corporation tax is the expected tax payable on the taxable income for the year, using tax rates enacted or substantively enacted at the balance sheet date and any adjustment to tax payable in respect of previous years.

Deferred tax is recognised in respect of all timing differences that have originated but not reversed at the balance sheet date where transactions or events have occurred at that date that will result in an obligation to pay more, or a right to pay less tax, with the exception of deferred tax assets that are recognised only to the extent that the Directors consider that it is more likely than not that there will be suitable taxable profits from which the future reversal of the underlying timing differences can be deducted.

Deferred tax is measured on an undiscounted basis at the tax rates that are expected to apply in the periods in which timing differences reverse, based on tax rates and laws enacted or substantively enacted at the balance sheet date.

x) Overheads

The costs of support service overheads, except for expenditure on corporate and democratic activities, are generally apportioned between all services on the basis of employee time spent. Similarly, except for vacant properties, the costs of support service buildings are allocated based on space occupied by each service.

y) Reserves

A number of reserves are held as endowment funds or restricted funds received by the City Corporation for specified purposes. These are held in the Working Capital Fund, which is shown in note 19.

z) Critical Accounting Judgements and estimates

In applying accounting policies, the Corporation has to make certain judgements and estimates about complex transactions or those involving uncertainty about future events. The estimates and associated assumptions are continually reviewed and are based on historical experience and other factors including expectations of future events that are considered to be reasonable under the circumstances. The judgements and estimates that have the most significant risk of causing a material adjustment to the carrying amounts of assets and liabilities within the next financial year are set out below:

(i) Pension Benefits

Estimation of the net liability to pay pensions depends on several factors such as the discount rate used, the rate at which salaries are projected to increase, changes in retirement ages, mortality rates and expected returns on pension fund assets. A firm of consulting actuaries has been engaged to provide the City Corporation with expert advice about the assumptions to be applied. The total Pension Fund net deficit has been allocated to City's Cash based on a three year average of the percentage of employer's pension contributions paid into the Fund by City's Cash as a proportion of total employer's contributions paid.

The effect of changes in individual assumptions on the net pension's liability can be measured but are complex and interact in a complex manner. For example, the actuary determines the appropriate discount rate at the end of each year after taking account of the yield from a high quality bond of appropriate duration, a 0.1% decrease in the discount rate assumption would result in an increase in the pension liabilities of £10.6m. Other key assumptions for pension obligations are based in part on current market conditions and demographic data. Additional information on pension schemes is given in note 18 on pages 46 to 50.

(ii) Valuation of Investment Properties

The carrying values of investment properties are primarily dependent on judgements of such variables as the state of the markets, location, condition of the properties/assets, indices etc. Valuation for investment properties is calculated in accordance with "RICS Valuation – Global Standards 2020" together with the UK National Supplement (the "RICS Red Book"). The valuations apply market capitalisation rate to future rental cash flow with reference to data from comparable market transactions with assessment of the security of income. Valuers are required to consider the conditions that existed as at the balance sheet date.

(iii) Short term investments and cash and cash equivalents

Whilst each fund maintains a cash book for its own cash transactions and balances, the cash and cash equivalent balances are pooled across the Corporation for treasury management purposes. The balances held in the City Corporation's bank accounts or invested in money market funds, deposits and investments from surplus cash are allocated to City's Cash in proportion to its cash book share of cash and cash

equivalent balances and short-term investments. Investment income on these balances is allocated to City's Cash based on its share of the total cash and cash equivalent balances and investments.

(iv) Other assets and liabilities

Where the Corporation incurs central running costs for staff and overheads for all Funds and an appropriate allocation of these costs is charged to each Fund, a corresponding asset or liability is recognised on the same basis by City's Cash.

aa) City Re Ltd - Any other accounting policies used that are relevant to an understanding of the financial statements

(i) Gross premiums written

Gross premiums written is in respect of the provision of reinsurance protection to RSA Insurance Group Plc on the risks associated with material damage and loss of rent insurance programmes of the City of London portfolio.

(ii) Unearned premiums

Unearned premium represents the proportion of premium which has been prepaid for the following financial period.

(iii) Claims

Claims are accounted for on an accruals basis. Provisions made for the cost of outstanding claims reported at the reporting date are included in the outstanding loss reserve. The estimate for the cost of claims incurred but not reported ("IBNR") is included in the IBNR reserve. The current IBNR is in the sum of £250,000 (2022: £125,000) is determined by the Board of Directors using both historical data and any data available up to the approval of the financial statements, in relation to the provision of new claims and deterioration of existing claims.

(iv) Commission

Fronting fees calculated as 3% of gross premiums written is payable to RSA Insurance Group Pic and are earned over the related policy period. Profit commission calculated as 1.5% of the profit before tax in the financial period is payable to Marsh Management Services Guernsey Limited.

(v) Explanation of recognised amounts from insurance contracts

Schedule 3 to the FRS103 Regulations requires disclosure of the total amount of commissions for direct business including acquisition, renewal, collection and portfolio management. For this purpose, commission shall exclude payments made to employees of the undertaking.

An insurer shall disclose information that identifies and explains the amounts in its financial statements arising from insurance contracts.

To comply with statement above an insurer shall disclose:

- (a) the recognised assets, liabilities, income and expense (and, if it presents its statement of cash flows using the direct method, cash flows) arising from insurance contracts. Furthermore, if the insurer is a cedant, it shall disclose:
 - (i) gains and losses recognised in profit or loss on buying reinsurance; and
 - (ii) if the cedant defers and amortises gains and losses arising on buying reinsurance, the amortisation for the period and the amounts remaining unamortised at the beginning and end of the period;
- (b) the process used to determine the assumptions that have the greatest effect on the measurement of the recognised amounts described in (a). When practicable, an insurer shall also give quantified disclosure of those assumptions;
- (c) the effect of changes in assumptions used to measure insurance assets and insurance liabilities, showing separately the effect of each change that has a material effect on the financial statements; and
- (d) reconciliations of changes in insurance liabilities, reinsurance assets and, if any, related deferred acquisition costs.

(vi) Nature and extent of risks arising from insurance contracts

CRITICAL ACCOUNTING JUDGEMENTS AND KEY SOURCES OF ESTIMATION UNCERTAINTY

In the application of the Company accounting policies, the directors are required to make judgements, estimates and assumptions about the carrying amounts of assets and liabilities that are not readily apparent from other sources. The

estimates and associated assumptions are based on historical experience and other factors that are considered to be relevant. Actual results may differ from these estimates.

The estimates and underlying assumptions are reviewed on an ongoing basis. Revisions to accounting estimates are recognised in the period in which the estimate is revised if the revision affects only that period, or in the period of the revision and future periods if the revision affects both current and future periods.

The following are the critical judgements, apart from those involving estimations (which are dealt with separately below), that the directors have made in the process of the applying the Company's accounting policies and that have the most significant effect on the amounts recognised in the financial statements.

The estimation of the ultimate liability arising from claims made under insurance contracts is the Company's most critical accounting estimate. The most significant assumptions made relate to the level of future claims, the level of future claims settlements and the legal interpretation of insurance policies. Whilst the directors consider that the gross provision for claims are fairly stated on the basis of the information currently available to them, the ultimate liability will vary as a result of subsequent information and events and may result in significant adjustments to the amount provided. Adjustments to the amounts of provision are reflected in the financial statements for the period in which the adjustments are made.

Outstanding loss reserves

The carrying amount of the reserve is £2,917,853 (2022: £3,211,317). There are several sources of uncertainty that need to be considered in the estimate of the liability that the Company will ultimately pay for such claims. The level of provision has been set on the basis of the information that is currently available, including potential outstanding loss advices, experience of development of similar claims and on the advice of expert loss adjusters where appropriate.

IBNR

The current IBNR is in the sum of £250,000 (2022: £125,000) is determined by the Board of Directors using both historical data and any data available up to the date

of approval of the financial statements, in relation to the provision of new claims and deterioration of existing claims.

MANAGEMENT OF INSURANCE RISK

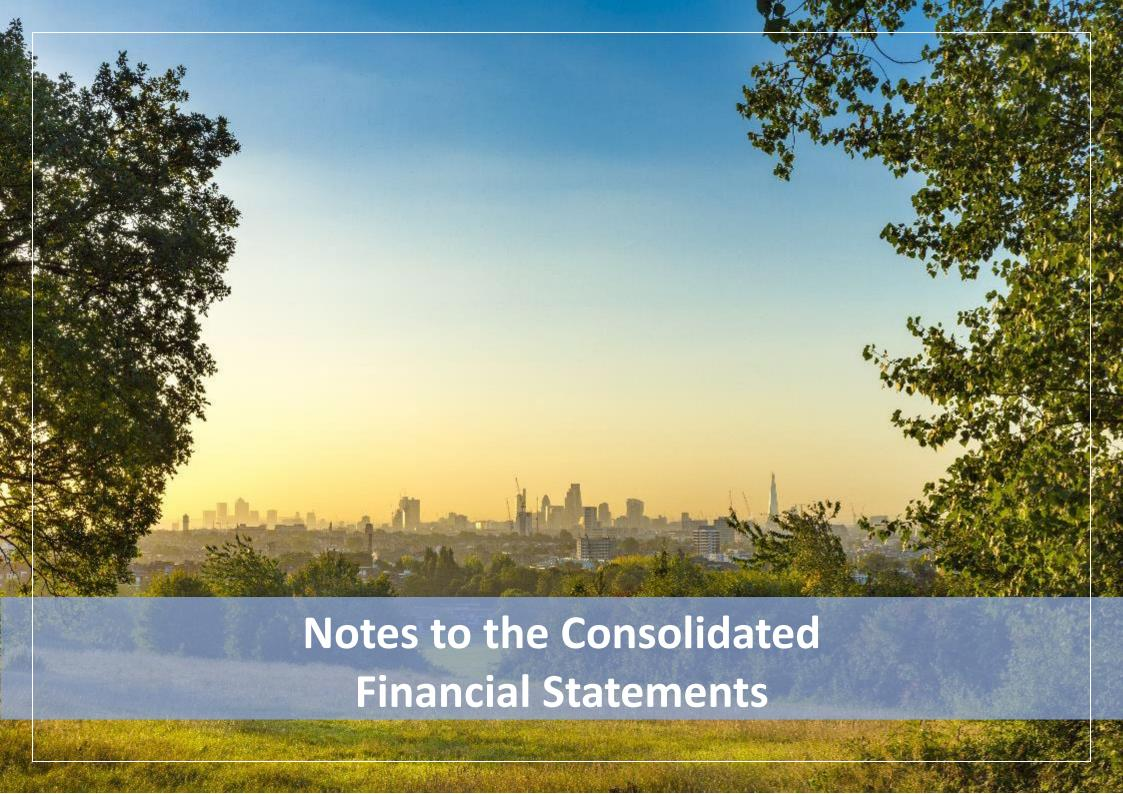
The principal risk that the Company faces under its insurance contracts is that the actual claims are significantly different to the amounts included in the technical reserves. This could occur because the frequency or severity of claims and benefits are greater or lower than estimated. Insurance events are fortuitous and the actual number and amounts of claims may vary from year to year from the estimate established.

The Company provides re-insurance protection to the RSA Insurance Group Plc on the risks associated with material damage and loss of rent for the City of London's property portfolio. The re-insurance protection is limited to a maximum liability of £250,000 for each and every loss with an aggregate limit equal to £250,000 in excess of net written premium.

All risks covered under the insurance policy are within the United Kingdom. Claims development tables. The claims development table that follows shows claims reported per underwriting year which remain open in the respective policy year.

Claims development table at 31 March 2023

<u>Underwriting year</u>	<u>2015</u>	<u>2016</u>	<u>2017</u>	<u>2018</u>	<u>2019</u>	<u>2020</u>	<u>2021</u>	<u>2022</u>	<u>Total</u>
accounting period end	188,840.00	233,724.00	837,927.00	495,995.00	189,228.00	360,520.00	502,866.00	173,399.00	2,982,499.00
one year later	1,543,888.00	1,436,816.00	2,172,013.00	1,511,546.00	1,897,176.00	2,330,911.00	2,498,002.00	-	13,390,352.00
two years later	1,643,108.00	1,603,168.00	2,240,475.00	1,431,278.00	1,871,543.00	2,770,148.00	-	-	11,559,720.00
three years later	1,858,804.00	1,525,342.00	2,281,671.00	1,400,675.00	1,796,195.00	-	-	-	8,862,687.00
four years later	2,085,243.00	1,531,492.00	2,224,412.00	1,390,470.00	-	-	-	-	7,231,617.00
five years later	1,906,249.00	1,405,066.00	2,223,612.00	-	-	-	-	-	5,534,927.00
six years later	1,906,249.00	1,405,066.00	-	-	-	-	-	-	3,311,315.00
seven years later	1,906,249.00	-	-	-	-	-	-	-	1,906,249.00
Current estimate of cumulative claims	1,906,249.00	1,405,066.00	2,223,612.00	1,390,470.00	1,796,195.00	2,770,148.00	2,498,002.00	173,399.00	14,163,141.00
Cumulative payments to	- 1,906,249.00	-1,312,331.00	- 1,595,824.00	- 1,383,077.00	- 1,698,209.00	- 1,965,164.00	- 1,134,434.00		- 10,995,288.00
Statement of Financial Position Reserves		92,735.00	627,788.00	7,393.00	97,986.00	804,984.00	1,363,568.00	173,399.00	3,167,853.00



Notes to the Consolidated Financial Statements

1. Income

Investment Income

Investment income relating to property and non-property investments comprises:

	2023 £m	2022 £m
Rentals, service charges and dilapidations income	60.8	61.3
Dividends from non-property investments and interest on fund balances	5.2	4.1
Total investment income	66.0	65.4

Note: rent receivable in 2022/23 in respect of operating leases was £50.9m (2021/22: £50.4m).

Education Income

Includes tuition fees, grants, donations and charges for the use of facilities.

Markets Income

Markets income includes rent and service charges from tenants and charges for the use of facilities.

Open Spaces Income

Income from government grants, other grants and donations and fees for the use of facilities.

Other Income

Other income from government grants was primarily comprised of a National Counter Terrorism Security Office discount.

2. Expenditure

Investment Management Costs

Expenses relating to property and non-property investments comprise:

	2023 £m	2022 £m
Property investment expenses	31.4	23.3
Non-property investments - management fees paid to fund managers	5.6	6.3
Total Investment Management Costs	37.0	29.6

Property investment expenses comprise staff costs, repairs and maintenance costs, property running costs and professional fees relating to the management of the investment property portfolio.

Depreciation

The operating deficit is stated after charging depreciation amounting to £8.3m (2021/22: £7.4m).

Operating Lease Rentals

During the year of account City's Cash spent £1.0m on operating lease rentals in respect of premises (2021/22: £0.9m).

Auditor's remuneration

Remuneration to the external auditor, Crowe U.K. LLP, for audit services relating to the year of account for the City's Cash consolidated financial statements including the audit of the individual charities consolidated within City's Cash but excluding the audit Barking Power Ltd and Thames Power Services Ltd (whose audit fees are disclosed separately in those financial statements) amounted to £156,300 (2021/22: £137,000). No other fees were payable to Crowe U.K. LLP for non-audit services during the year (2021/22: no other fees were payable).

Members' expenses

In November 2021, the Court of Common Council introduced an annual, flat rate allowance for Members, which is based on the City Corporation's rate for inner-

London Weighting paid to its staff. The allowance is optional and is intended to recompense Members for the duties they undertake on behalf of the City Corporation, while also enabling those who choose not to claim from the scheme to maintain their status as volunteers. During the year, circa £340,000 in remuneration from City's Cash was claimed for Members undertaking their duties (2021/22: 80,000). The increase reflects a full year of expenses claimed on the scheme compared to the inaugural year.

Members may also claim travelling expenses in respect of activities outside the City and receive allowances in accordance with a scale when attending a conference or activity on behalf of the City Corporation. These costs totalled £44,559 (2021/22: £8,664) across all of the City's activities.

3. Staff numbers and costs

Staff employed by the City Corporation work on a number of the City Corporation's activities. The table overleaf sets out the number of full-time equivalent staff charged directly to City's Cash services and their remuneration costs. In addition, the table includes an apportionment of time spent and costs of support service staff attributable to City's Cash services.

Number of employee full time equivalents	2023 FTE	2022 FTE
Investment properties	15.5	15.0
Education	845.5	800.9
Markets	89.0	88.3
Open spaces	275.8	280.2
City representation	69.2	70.0
Grants and other activities	39.1	41.7
Support Services	195.3	203.6
Total	1,529.4	1,499.7

Employee remuneration	Gross Pay £m	National Insurance £m	Pensions £m	2023 £m	2022 £m
Investment Management	0.8	0.1	0.2	1.1	1.1
Education	47.7	5.1	9.7	62.5	58.2
Markets	3.3	0.3	0.6	4.2	4.2
Open spaces	9.5	0.9	1.7	12.1	12.4
City representation	3.7	0.4	0.7	4.8	4.1
Grants and other activities	2.4	0.3	0.4	3.1	3.0
Support Services	10.4	1.1	1.8	13.3	12.7
Total	77.8	8.2	15.1	101.1	95.7

4. Remuneration of senior employees

The number of staff earning more than £50,000 in aggregate in bands of £10,000 is set out in table 1 overleaf. The City Corporation considers its key management personnel to comprise of the Members of the City of London Corporation and senior officers excluding Chief Officers. Their remuneration are details in Table 2.

Table 1 - Remuneration in Bands							
Salary Range		rged to City's ash	-	harged to Cash			
£	2023	2022	2023	2022			
50,000 - 59,999	73	113	237	223			
60,000 - 69,999	52	111	142	128			
70,000 - 79,999	88	38	70	58			
80,000 - 89,999	95	14	28	26			
90,000 - 99,999	19	8	14	17			
100,000 - 109,999	12	2	9	7			
110,000 - 119,999	6	0	7	6			
120,000 - 129,999	5	1	6	5			
130,000 - 139,999	2	2	5	0			
140,000 - 149,999	0	0	1	1			
150,000 - 159,999	0	0	0	0			
160,000 - 169,999	0	1	1	0			
170,000 - 179,999	0	0	1	0			
180,000 - 189,999	0	1	1	0			
190,000 - 199,999	0	0	1	0			
200,000 - 209,999	0	0	0	0			
230,000 - 239,999	0	0	1	1			

Where there are no officers in a band, that band has not been included in the table.

To provide consistency with the disclosure in the City Fund Financial Statements, tables 2 and 3 set out voluntary information for 2022/23 and 2021/22 respectively in accordance with the Accounts and Audit Regulations 2015, applicable to the City Corporation.

able 2 - 2022/23 remuneration for those senior employees which we disclose individually												
Post Title Post Title	Name	Notes	Proportion charged to City's Cash activities where less than 100%	Salary chargeable to City's Cash (including fees and allowances)	Bonus	Expenses	Benefits in kind	Compensation for loss of office	Total Remuneration excluding pension contributions 2022/23	Persion Contributions	National Insurance Contributions	Total Remuneration including Pension Contributions 2022/23
			%	£0	£0	£0	£0	£0	£0	£0	£0	£0
Salary is £150,000 or more a year												
Town Clerk and Chief Executive (left Dec 22)	J. Barradell	•	40	91	-	-	31	55	177	17	19	213
Chamberlain	C. Al-Beyerty	•	35	62	-	-	-	-	62	13	9	84
Comptroller & City Solicitor	M. Cogher	•	25	50	-	-	-	-	50	11	7	68
City Surveyor	P. Wilkinson	•	45	90	-	-	-	-	90	19	13	122
Head City of London School	A. Bird			171	-	-	34	-	205	46	23	274
Headmistress City of London School for Girls	J. Brown			171	-	-	36	-	207	41	23	271
Principal of the Guildhall School of Music & Drama (wef Jun 22)	J. Vaughan			210	-	-	-	-	210	44	29	283
Salary is between £50,000 and £150,000									-			
Town Clerk and Chief Executive (wef Feb 23)	-	•	40	16	-	-	-	-	16	-	2	18
Headmaster City of London Freemen's School	-			144	-	-	-	-	144	43	19	206
Director of Innovation and Growth	-	•	33	54	-	-	-	-	54	11	7	72
Chief Operating Officer	-	•	30	60	-	-	-	-	60	12	8	80
Remembrancer	-			139	-	1	-	-	140	-	19	159
Director of Markets & Consumer Protection	-	•	45	48	-	-	-	-	48	11	7	66
Total				1,306	-	1	101	55	1,463	268	185	1,916

^{*} These officers provide services for the City of London Corporation's local authority and non-local authority activities. The remuneration included in tables 2 and 3 relates to the proportion charged to City's Cash activities. The annualised salary for each of these officers is shown in table 4.

Table 3 - 2021/22 remuneration for those senior employees which we disclose individually												
Post Title	Name	Notes	Proportion charged to City's Cash activities where less than 100%	Salary chargeable to City's Cash (including fees and allowances)	Bonus	Expenses	Benefits in kind	Compensation for loss of office	Total Remuneration excluding pension contributions 2021/22	Pension Contributions	National Insurance Contributions	Total Remuneration including Pension Contributions 2021/22
			%	£000	£000	£000	£000	£000	£000	£000	£000	£000
Salary is £150,000 or more a year												
Town Clerk and Chief Executive	J. Barradell	*	40	106	-	-	87	-	193	22	14	229
Chamberlain (left April 2021)	P. Kane	*	35	13	-	-	-	21	34	1	3	38
Chamberlain	C. Al-Beyerty	*	35	61	-	-	-	-	61	13	8	82
Comptroller & City Solicitor	M. Cogher	*	25	45	-	-	-	-	45	9	6	60
City Surveyor	P. Wilkinson	*	45	71	9	-	-	-	80	17	11	108
Salary is between £50,000 and £150,000												
Head City of London School	-			146	-	-	63	-	209	39	19	267
Principal of the Guildhall School of Music & Drama (left Aug 21)	L. Williams			93	-	-	-	-	93	17	12	122
Headmaster City of London Freemen's School	-			142	-	-	-	-	142	16	18	176
Headmistress City of London School for Girls	-			146	-	-	68	-	214	34	19	267
Director of Innovation and Growth	-	*	33	48	-	-	-	-	48	10	6	64
Chief Operating Officer (wef July 2021)	-	*	30	40	-	-	-	-	40	9	5	54
Remembrancer	-			135	-	-	-	-	135	-	17	152
Director of Markets & Consumer Protection (left Dec 21)	-	*	45	32	3	-	-	-	35	7	5	47
Director of Markets & Consumer Protection (wef Aug 21)	-	*	45	33	-	-	-	-	33	7	4	44
Total				1,111	12	-	218	21	1,362	201	147	1,710

^{*} These officers provide services for the City of London Corporation's local authority and non-local authority activities. The remuneration included in tables 2 and 3 above relates to the proportion charged to City's Cash activities. The annualised salary for each of these officers is shown in table 4

Table 4 - Annualised Salaries		
Post Title	Annualised Salary 2023 £000	Annualised Salary 2022 £000
Town Clerk and Chief Executive	228	266
Chamberlain (left April 21)	-	37
Chamberlain	40	173
Executive Director of Mansion House & Old Bailey	177	-
Comptroller & City Solicitor	200	180
City Surveyor	200	159
Chief Operating Officer (started July 21)	200	133
Director of Open Spaces	-	-
Director of Innovation and Growth	164	146
Director of Markets & Consumer Protection (left Dec 21)	-	72
Director of Markets & Consumer Protection (started Aug 21)	107	74

5. Tax Status

The City of London Corporation is a single legal entity and legislation treats it as a local authority for tax purposes. City Re Limited, a wholly-owned subsidiary of the City of London Corporation in its City's Cash capacity, conforms to the tax requirements for Guernsey companies. Barking Power Limited and Thames Power Limited are both subject to Corporation Tax. Due to losses within the power station Group, tax payable in any given year is generally minimal. Taxation of £1,357 was recorded in the Accounts for the year-ended 31 March 2023 (2021/22: £1,357). This related to the unwinding of a historic accrued position held by Thames Power Limited.

6. Investment properties and other tangible fixed assets

Land and Buildings							
	Investment Properties (a) £m	Freehold (b) £m	Plant & Machinery £m	Assets Under Const'n £m	Total £m		
Cost / Valuation							
At 1 April 2022	2,112.9	286.3	70.2	33.8	2,503.2		
Additions	85.6	10.5	1.3	30.0	127.4		
Revaluations	(216.2)				(216.2)		
Disposals	(64.6)				(64.6)		
Transfers		20.7		(20.7)	(0.0)		
At 31 March 2023	1,917.7	317.5	71.5	43.1	2,349.8		
Depreciation							
At 1 April 2022	-	(62.1)	(32.0)	-	(94.1)		
Charge for the year		(5.3)	(3.0)		(8.3)		
At 31 March 2023	-	(67.4)	(35.0)	-	(102.4)		
Net book value							
At 1 April 2022	2,112.9	224.2	38.2	33.8	2,409.1		
At 31 March 2023	1,917.7	250.1	36.5	43.1	2,247.4		
Leased assets included above:							
Net book value							
At 1 April 2022	15.3	-	-	-	15.3		
At 31 March 2023	15.3	-	-	-	15.3		

Notes:

- a) The External valuers value investment properties annually as at 31 March at market values determined in accordance with the RICS Valuation Professional Standards (The Red Book).
- b) All other tangible fixed assets are valued at historic cost less depreciation on a straight-line basis to write off their costs over their estimated useful lives and less any provision for impairment. Freehold land and buildings include items acquired since April 2000 based on depreciated historic cost. Consequently, some of the significant City's Cash operational assets (e.g. Mansion House, Guildhall Complex, Schools and Markets) are included at nil cost as they were generally acquired well before April 2000 and their original acquisition costs are no longer available. Subsequent expenditure on these assets is capitalised in line with accounting policies.

7. Heritage assets

Heritage assets are those with historical, artistic, scientific, technological, geophysical, or environmental qualities which are maintained principally for their contribution to knowledge and culture. They are mainly held in trust for future generations.

Arising from its status and history, within its City's Cash fund, the City holds numerous heritage assets primarily open spaces, art and sculpture, prints, drawings, and statues.

The City Corporation manages 11,000 acres of historic and natural green spaces across London and beyond, including Hampstead Heath and Epping Forest. Some of the sites have been owned and managed since as far back as 1870, protecting them from development and preserving them as a natural resource. They include important wildlife habitats, Sites of Special Scientific Interest, National Nature Reserves and outdoor space for sport, recreation, and enjoyment for the public.

The art and sculpture collection are maintained as a collection of art treasures worthy of the capital and includes a range of paintings documenting London's

history. In addition, the City owns two heritage property assets, the Monument and Temple Bar, and two ancient copies of the Magna Carta.

For some of the heritage assets the cost of obtaining reliable valuations to recognise them on the Balance Sheet outweighs the benefit of such recognition to the users of the financial statements. Furthermore, many of the assets are irreplaceable and / or there is often no active market for their sale. For example, valuations are not readily available for the original acquisition of open spaces land and their associated buildings, Monument, Temple Bar, or the copies of the Magna Carta.

Nevertheless, the City's art and sculpture treasures, which represent the vast majority of the heritage assets, and open space land are recognised on the Consolidated Statement of Financial Position at a cost of £182.0m (2021/22: £181.8m) as shown in the table below. Due to policy, budgetary and legal constraints there have been no significant acquisitions or disposals in the last five years.

	2023 £m	2022 £m
Cost (a)		
At 1 April	181.8	181.6
(Write-off) / Additions (b)	0.2	0.2
Closing cost	182.0	181.8
Comprising:		
Art and sculptures	180.9	180.7
Open spaces	1.1	1.1
Total heritage assets	182.0	181.8

Notes:

a) The art works are included at cost or, where cost cannot be readily identified, on the basis of available information as a proxy for cost. Such information includes art market intelligence in relation to similar works, insurance requirements and some individual valuations from independent experts. Sculptures were valued at replacement cost by independent experts Gurr Johns Limited. b) The balance relates to revival work on open space of West Wickham and included at cost.

All expenditure on preservation and conservation is recognised in the Consolidated Statement of Comprehensive Income when it is incurred.

Catalogues are maintained for the heritage assets and most of them are available for public viewing. The statues and properties (the Monument and Temple Bar) can be seen and experienced from the public highway, treasures on display at the Guildhall Art Gallery can be visited by anyone free of charge and most of the other assets, sometimes held within restricted areas such as the Mansion House, can be viewed by publicly available organised tours or by appointment.

8. Non-property investment assets

Analysis of movement in non-property investment assets is shown in the following table. Further analysis of these investments is shown in note 11.

	2023 £m	2022 £m
Long-term non-property investments		
Total investments at 1 April	990.6	932.5
Add additions to investments at cost	140.6	104.1
Less disposals at market value	(147.3)	(109.2)
Less realised investments	(6.3)	(4.6)
Add gain / (loss) in fair value	(0.4)	67.8
Investments at 31 March	977.2	990.6
Short-term non-property investments		
Total investments at 1 April	184.1	14.7
Change in short-term deposits and money market funds*	(127.7)	168.2
Change in long term deposits	4.3	1.2
Investments at 31 March	60.7	184.1
Total investments as at 31 March are analysed between		
long-term and short-term investments as follows:		
Long-term	977.2	990.6
Short-term	60.7	184.1
Total investments at 31 March	1,037.9	1,174.7

*Note: the £127.7m change in short-term deposits and money market funds in 2022/23 resulted largely from net investments during the year.

9. Intangible assets

	Technology systems	Goodwill	Total
	£m	£m	£m
Cost / Valuation			
At 1 April 2022	1.7	39.1	40.8
Additions / (disposals)	-	-	-
Transfers	-	-	-
At 31 March 2023	1.7	39.1	40.8
Amortisation			
At 1 April 2022	(1.6)	(11.8)	(13.4)
Charge for the year	(0.0)	(3.9)	(3.9)
At 31 March 2023	(1.6)	(15.7)	(17.3)
Net book value			
At 1 April 2022	0.1	27.3	27.4
At 31 March 2023	0.1	23.4	23.5

Technology systems:

During 2014/15, the City Corporation invested in an updated Oracle Business Intelligence system. This is recognised in the financial statements as an intangible asset on the basis of amortised historic cost at a value of £0.1m (2021/22: £0.1m).

Goodwill:

On 14 December 2018, Barking Power Limited and Thames Power Services Limited were purchased by The Mayor and Commonalty and Citizens of the City of London for a total sum of £130.3m. Goodwill of £39.1m represented the excess of the cost of their acquisition over the net amount of its identified assets and liabilities. This is amortised at a rate of £3.9m per annum over 10 years, which is the maximum useful economic life of these assets under FRS102.

10. Debtors

	2023	2022
	£m	£m
Amounts falling due within one year		
Sundry debtors	13.4	2.7
School fees	6.4	11.6
Prepayments and accrued income	4.2	6.5
Rental debtors	13.8	21.1
VAT	0.3	-
Accrued interest	1.1	3.1
Current debtors	39.3	45.0
Amounts falling due after more than one year		
Rental debtors	5.8	6.2
Finance lease debtor	1.5	1.5
Long-term debtors	7.4	7.7
Total debtors	46.7	52.7

11. Nature and extent of Risks arising from Financial Instruments

The activities of City's Cash expose it to a variety of financial risks:

- Credit risk the possibility that other parties might fail to pay amounts due.
- Liquidity risk the possibility that there might not be enough funds available to meet commitments to make payments.
- Market risk the possibility that financial loss might arise as a result of changes in factors that affect the overall performance of financial markets such as interest rates, stock market movements and foreign exchange rates.

The City of London Corporation has adopted The Chartered Institute of Public Finance and Accountancy (CIPFA)'s Treasury Management in the Public Service: Code of Practice. City Cash's overall risk management programme focuses on the unpredictability of financial markets and seeks to minimise potential adverse effects on the resources available to fund services. Risks to our financial strategy

are managed by our central treasury team, under policies approved annually by the Court of Common Council in the Treasury Management Strategy Statement.

Credit Risk

Credit risk arises from deposits with banks and financial institutions, as well as credit exposures to customers. Deposits are only made with banks with a minimum Fitch (a leading credit rating agency) rating of long-term A and short-term F1 or are building societies with assets over £10bn (or which have a minimum credit rating score similar to that set for the banks). City's Cash also invests in Money Market Funds, which are subject to a minimum credit rating of AAA/mmf (Fitch) or equivalent.

The creditworthiness of the counterparties on the City's Cash lending list is carefully monitored. The lending list is reviewed on a regular basis using advice from credit rating agencies and in-house judgements based partially on credit default swap rates. Security of the investments is the prime criteria when selecting investments with liquidity and yield being secondary and tertiary considerations. The lending limits attributable to HSBC, Barclays, Goldman Sachs International Bank, National Westminster Bank/Royal Bank of Scotland and Santander UK were maintained at maximum lending limits of £100m each during 2022/23, and Lloyds Bank was fixed at £150m (Lloyds being the City of London Corporation's banker). The lending limit for the Nationwide Building Society is £100m. The maximum duration for such loans is fixed at three years. The lending limits for the Yorkshire, Coventry, Skipton and Leeds Building Societies were maintained at £20m each and the duration for such loans is fixed at 1 year. The list also contains twelve foreign banks with individual limits of £100m with a maximum loan duration of three years. The included foreign banks are Australia and New Zealand Banking Group, National Australia Bank, Bank of Montreal, Royal Bank of Canada, Toronto-Dominion Bank, Helaba Bank (formerly Landesbank Hessen-Thueringen Girozentrale), Cooperatieve Rabobank, DBS Bank, United Overseas Bank, Skandinaviska Enskilda Banken, Swedbank, and Svenska Handelsbanken. The lending list also includes five highly rated money market funds (Aberdeen Sterling Liquidity Class L1 Fund, CCLA, Deutsche Liquidity Fund, Federated Hermes Liquidity Fund, and Invesco); and three highly rated Ultra-Short Dated Bond Funds (Federated Hermes Sterling Liquidity Class L3 Plus

Fund, Aberdeen GBP Liquidity Class L3 Fund and Payden Sterling Reserve Fund). The City Corporation will also lend to other UK local authorities with a limit of £25m to any individual authority.

The maximum exposure of City's Cash to credit risk in relation to its investments in banks, building societies, local authorities and money market funds cannot be assessed generally, as the risk of any institution failing to make interest payments or failing to repay the principal amount borrowed would be specific to each individual institution. No credit limits were exceeded during the reporting period and City's Cash does not expect any losses from non-performance by any counterparty in relation to outstanding deposits. As at 31 March 2023, City's Cash had £64.4m in money market funds and short-term cash investments with a maturity of less than 365 days (31 March 2022: £185.1m).

Ageing of debts covered by the Bad Debt Provision	31 March 2023 £m	31 March 2022 £m
Less than three months	0.5	1.1
Three to six months	0.3	0.7
Six months to one year	0.4	1.4
More than a year	1.9	2.1
Total	3.1	5.3

Liquidity risk

Liquidity risk represents the risk that City's Cash will not be able to meet its financial obligations as they fall due. Officers monitor cash flows and take steps to ensure that there are adequate cash resources to meet commitments.

Market risk (Interest rate risk)

City's Cash is exposed to significant risk in terms of its exposure to interest rate movements on its investments. Movements in interest rates have a complex impact on City's Cash. For instance, a rise in interest rates would have the following effects:

- investments at variable rates the interest income credited to the Income and Expenditure Account will rise.
- investments at fixed rates the fair value of the assets will fall.

Interest rate risk is managed within the parameters of the City Corporation's 2022/23 Treasury Management Strategy Statement. Officers have due regard for the prospects for interest rates and the Treasury Management Strategy draws together a number of forecasts for both short term (Bank Rate) and longer-term interest rates. The Treasury Management Strategy also places an upper limit for total principal sums invested for over 364 days.

Currency Risk

Currency risk represents the risk that the fair value of future cash flows of a financial instrument will fluctuate because of changes in foreign exchange rates. City's Cash is exposed to currency risk on financial instruments that are denominated in any currency other than the functional currency of the fund (UK sterling). The following table summarises the position as at 31 March 2023 and uses data provided by the fund's custodian bank BNY Mellon.

Currency	Value	Change	Value on increase	Value on decrease
	£m	%	£m	£m
GBP	401.40	0.00%	401.4	401.4
EUR	368.1	2.60%	377.7	358.5
USD	118.3	1.51%	120.1	116.5
Other	150.1	2.04%	153.2	147.0
Total non-property investments	1,037.9	-	1,052.4	1,023.4

Non-Property Investments (mainly pooled) and Private Equity Funds

These investments are actively managed by twenty-three main external fund managers who are charged with the responsibility to increase asset values, whilst maintaining market risk to acceptable levels. They achieve this mainly through diversification of stock portfolios across several geographical locations and various industrial sectors and asset classes. The managers' investing practices are controlled by pre-defined levels of tolerance. The City Corporation's Financial Investment Board oversees the monitoring and performance of City's Cash non-property investments and is responsible for the appointment of fund managers. This committee has now been dissolved and replaced with the Investment Committee with effect from 19 May 2023. Concentration risk is also controlled and monitored with a maximum proportion cap over the levels held in individual stocks as a set percentage of each manager's overall portfolio of stocks.

As part of each of the external fund managers' investing there is also a strict adherence to the principles of liquidity risk management to ensure cash flow requirements are met as and when they fall due.

All the investing policies and practices are reviewed regularly after thorough consideration of economic and market conditions, and overall care is taken to identify, manage and control exposure to the price movements of several categories of investments.

Sensitivity Analysis

Following analysis of historical data and expected investment return movement during the financial year, in consultation with the City of London Corporation's investment consultant Mercer Limited, the City of London Corporation has determined that the movements in market price risk set out in the table below are reasonably possible for the 2022/23 reporting period.

The potential price changes disclosed below are consistent with a multi-year onestandard deviation movement in the value of the assets. The sensitivities are consistent with the assumptions contained in the investment advisor's most recent review. This analysis assumes that all other variables, in particular foreign currency exchange rates and interest rates, remain the same.

Potential Market Movements

The potential movements for price risk based on the different asset classes are provided below.

Asset type	Change %
Global equities - developed markets (incl UK)	19.9%
Global equities - emerging markets	24.8%
Absolute return fixed income	10.7%
Diversified growth funds	12.4%
Multi asset credit	12.1%
Private equity	25.4%
Infrastructure	17.4%
Total non-property investments	18.1%

These percentages have been used to calculate the following potential increases / (decreases) in the value of investments.

Financial assets and liabilities

Asset type	Value	Change	Value on increase	Value on decrease
	£m	%	£m	£m
Global equities - developed markets				
(incl UK)	634.3	19.9%	760.5	508.1
Global equities - emerging markets	31.6	24.8%	39.4	23.8
Absolute return fixed income	37.3	10.7%	41.3	33.3
Diversified growth funds	171.5	12.4%	192.8	150.2
Multi asset credit	30.1	12.1%	33.7	26.5
Private equity	22.1	25.4%	27.7	16.5
Infrastructure	50.3	17.4%	59.1	41.5
Total Long-term non-property				
investments	977.2	18.1%	1154.5	799.9
Short-term UK deposit and money				
market funds	60.7	0.0%	60.7	60.7
Total non-property investments	1,037.9		1,215.2	860.6

Financial assets held at fair value through the statement of comprehensive income are investment properties and non-property investments. They have been valued using unadjusted quoted prices in active markets for identical assets (level 1 inputs in the fair value hierarchy).

All other financial liabilities and financial assets represented by amortised cost and long-term debtors and creditors are carried on the balance sheet at amortised cost. Short-term debtors and creditors are carried at cost as this is a fair approximation of their value.

	2023 £m	2022 Restated £m
Financial assets measured at fair value through profit and loss	2,955.6	3,287.6
Financial assets measured at amortised cost	611.1	578.6
Financial liabilities measured at amortised cost	(740.5)	(1,020.8)

12. Stocks of Finished Goods

A variety of purchased items are held in stock amounting to £0.4m (2021/22: £0.4m) to ensure responsive delivery of services, mainly relating to those provided at the City's open spaces, schools and ceremonial functions.

13. Creditors – amounts falling due within one year

	2023 £m	2022 £m
Sundry creditors	63.8	54.6
Rental income received in advance	18.4	17.5
Other receipts received in advance	6.3	6.0
VAT	0.0	2.4
Deferred income	0.4	0.4
Total current creditors	88.8	80.9

14. Deferred income

	2023 £m	2022 £m
Amounts falling due within one year	0.4	0.4
Amounts falling due after more than one year		
Due within two to five years	1.9	1.9
Due in more than five years	80.1	80.5
Long-term deferred income	82.0	82.4
Total deferred income	82.4	82.8

Premiums of £84.9m relating to eight operating leases were received from 2014/15 onwards. No new operating lease premium agreements were received in 2022/23. These premiums have been deferred in accordance with accounting policies note e) and are to be released over their lease terms.

15. Leases

City's Cash as lessee – finance leases

One investment property agreement has been classified as a finance lease. Payments will be made over the term of the lease to meet the costs of the long-term liability and the finance costs payable. The minimum lease payments in relation to the lease are:

Net Present Value of Minimum Lease Payments	2023 £m	2022 £m
Not later than one year	-	-
Later than one year and not later than five years	0.1	0.1
Later than five years	2.3	2.3
Total	2.4	2.4

City's Cash as lessor - finance leases

City's Cash has a gross investment in one finance lease relating to the minimum lease payment expected to be received over the remaining term of the lease. The minimum lease payments comprise settlement of the long-term debtor for the interest in the property acquired by the lessees and finance income that will be earned by City's Cash in future years whilst the debt remains outstanding. The gross investment is made up of the following amounts:

	2023 £m	2022 £m
Finance lease debtor (net present value of minimum lease payments) - non-current	1.5	1.5
Unearned finance income	2.1	2.2
Gross investment in lease	3.6	3.7

The gross investment in the lease and the minimum lease payments receivable will be received over the following periods:

	Gross Investment in Lease		Net Presei Minimu	
	2023 2022		2023	2022
	£m	£m	£m	£m
Later than one year and not later				
than five years	0.1	0.1	-	-
Later than five years	3.5	3.6	1.5	1.5
Total	3.6	3.7	1.5	1.5

The minimum lease payments receivables are calculated at the inception of the lease and do not take account of future events taking place after the lease was entered into, such as adjustments following rent reviews.

City's Cash as Lessor – Operating leases

Most of City's Cash investment properties are under operating lease. Under City's Cash operating leases, there are various ground leases that have terms beyond two thousand years. The minimum lease payment receivable for non-cancellable operating leases will be received over the following periods. Non-cancellable operating lease are where none of the parties have the right to terminate the lease:

No later than one year	58.1	64.4	
Later than one year and not later than five years	187.5	199.6	
Later than five years	1,406.5	1,242.7	
Total	1,652.1	1,506.7	

16. Loans

£m	£m
449.0	449.0
449.0	449.0
	449.0

In August 2019, the City Corporation issued debt totalling £450m via private placement, of which £250m was received in September 2019 with the remaining £200m being received in July 2021.

The debt tenures, loan term and interest rates are set out in the below table. Interest payable is at a fixed rate for each tenure and is paid twice yearly. The principal of the loan is repaid at the end of the loan term. As part of the loan condition the City Corporation net debts to net assets (excluding pension liabilities) must not exceed 50%.

	Tranche 1	Tranche 2	Tranche 3	Tranche 4	Tranche 5
Loan term	25 years	30 years	35 years	40 years	45 years
Interest rate	2.36%	2.37%	2.32%	2.33%	2.34%
Loan amount	£50m	£105m	£95m	£115m	£85m

Interest expense in 2022/23 amounted to £10.5m (2021/22: £9.2m). In addition, there were transaction costs of £1.1m which have been capitalised to the loan account and shall be amortised over the life of the loans.

17. Provisions

	City Re £m	Power Station £m	Total £m
Opening balance	3.4	53.7	57.1
Movement in year	(0.2)	(4.2)	(4.4)
Closing balance	3.2	49.6	52.7

City Re Limited has set aside £3.2m (2021/22: £3.4m) for the settlement of known insurance claims at the balance sheet date. The estimate is based on a case-by-case assessment of each claim and takes into account previous claims experience.

Barking Power Limited has set aside a total provision of £49.6m. This includes:

- £26.6m (2021/22: £20.9m) for decommissioning expenses including the cost of power station demolition and decommissioning of the gas pipeline, cooling water system, overhead lines and other cessation expenses.
- A deferred taxation liability of £23.0m (2021/22: £32.8m) has been recognised, as required under FRS102, on the revaluation gain on the land held by Barking Power Limited. This is calculated using the corporation tax rate applicable to future profits (25%) and the revalued amount at the balance sheet date less the base cost and indexation relevant to the land.

18. Pensions

City of London Corporation defined benefit pension scheme

The City Corporation operates a funded defined benefit pension scheme, The City of London Pension Fund, for its staff employed on activities relating to its three funds (i.e. City Fund, City's Cash and Bridge House Estates).

The assets of the scheme are held in a specific trust separately from those of the City Corporation and contributions are paid to the scheme as agreed with the scheme's Trustees. As the proportion of the Pension Fund that relates to City's Cash is not separately identifiable, the share of pension contributions paid to the scheme by

City's Cash is calculated pro-rata to employer's contributions paid by each of the City Corporation contributors to the scheme.

The 2021/22 position has been restated to incorporate the results of the March 2022 funding valuation which were not available at the time the annual report was approved. The table below sets out the restated figures for 21/22 with these reflected within the analysis within this note.

The table below shows the total pension deficit for the City of London Pension Fund recorded on the Consolidated Statement of Financial Position of £65.6m (2021/22: £349.0m).

Pension scheme liabilities	2023 £m	2022 Revised £m	2022 Original £m
City of London Pension Fund	65.6	349.0	383.0
Total pension scheme liabilities	65.6	349.0	383.0

Teachers' Pension Scheme (TPS)

In addition to City of London Corporation employees being able to participate in the City of London Pension Fund, teachers at the City of London Corporation's independent schools are eligible to participate in the Teachers' Pension Scheme. Whilst this is a defined benefit scheme, accounting standards allow for this scheme to be accounted for on a defined contribution basis as it is not possible to identify the assets and liabilities at an individual employer level. Accordingly, the Teacher's Pension Scheme has been accounted for on a defined contribution basis in the City's Cash Accounts.

Accounting for The City of London Pension Fund under IAS19

The actuarial valuation of the defined benefit scheme was updated at 31 March 2022, by Barnett Waddingham, an independent qualified actuary in accordance with IAS19. As required by IAS19, the defined benefit liabilities have been measured using the projected unit method. The valuation has been completed under IFRS, in line with City Fund requirements, rather than FRS102, with no material differences

between the two accounting standards identified. The triennial actuarial valuation assessment of the Scheme was carried out as at 31 March 2022 and set contributions for the period from 1 April 2023 to 31 March 2026.

At 31 March 2023, the City's Cash's share of the Scheme net pension liability was £65.6m (2021/22: £349.0m). City's Cash's share of the market value of the Schemes' assets was £581.3m (2021/22: £586.3m).

The estimated amount of total employer contributions expected to be paid to the scheme by City's Cash during the year to 31 March 2023 is £15.9m (actual for year to 31 March 2022: £17.0m). This figure is calculated pro-rata to total contributions that will be payable by the City of London Corporation in accordance with the Schedule of Contributions towards the scheme's deficit.

(a) Major assumptions by the actuary

Financial assumptions

The financial assumptions used for the purposes of the IAS19 calculations are as follows:

Assumptions as at 31 March - per annum	2023	2022	2021
RPI increases	3.3%	4.3%	3.2%
CPI increases	2.9%	3.3%	2.9%
Salary increases	3.9%	4.3%	3.9%
Pension increases	2.9%	3.3%	2.9%
Discount rate	4.8%	2.6%	2.0%

Life expectancy

The following table reflects the change in the mortality tables used for the 31 March 2022 valuation and allowance is made for the expected decline in future life expectancy:

Assumed life expectancy from age 65 years	Sex	2023	2022
Age 65 retiring today	Male	21.1	21.6
Age 65 retiring today	Female	23.5	24.3
Retiring in 20 years	Male	22.3	23.0
Retiring in 20 years	Female	25.0	25.8

(b) Amounts included in the Consolidated Statement of Financial Position

The amounts included in the City's Cash Consolidated Statement of Financial Position (CSoFP) arising from the City of London Corporation Pension Fund's liabilities in respect of the defined benefit scheme for the current and previous period are as follows:

2023 2022		22 2022		22	
		Revised		Orig	inal
CC	CoL	CC	CoL	CC	CoL
£m	£m	£m	£m	£m	£m
(645.3)	(1,402.8)	(933.4)	(2,029.1)	(964.4)	(2,096.5)
581.3	1,263.6	586.3	1,274.7	583.2	1,267.9
(64.0)	(139.2)	(347.1)	(754.4)	(381.2)	(828.6)
(1.6)	(3.5)	(1.9)	(4.1)	(1.8)	(4.1)
(65.6)	(142.7)	(349.0)	(758.5)	(383.0)	(832.7)
	CC £m (645.3) 581.3 (64.0) (1.6)	CC CoL fm fm (645.3) (1,402.8) 581.3 1,263.6 (64.0) (139.2) (1.6) (3.5)	CC CoL CC £m £m £m (645.3) (1,402.8) (933.4) 581.3 1,263.6 586.3 (64.0) (139.2) (347.1) (1.6) (3.5) (1.9)	CC Col. fm £m <	CC Col. fm £m <

Note: CC – City's Cash (consolidated), CoL – City of London (Corporation)

The total net pension fund liability shown on the Consolidated Statement of Financial Position is £65.6m (2021/22: £349.0m). The City's Cash share of the net defined benefit pension scheme liability represents 46% (2022: 46%) of the total net balance sheet liability in the City of London Corporation Pension Fund Financial Statements. The calculation of this percentage is detailed in the first paragraph of the note and in note (t) of the accounting policy.

(c) Amounts recognised in the Consolidated Statement of Comprehensive Income

	2023	2022	2022
		Revised	Original
	£m	£m	£m
Current service cost	(31.9)	(39.2)	(39.8)
Administration cost	(0.5)	(0.4)	(0.4)
Losses on settlements and curtailments	(1.6)	(4.3)	(4.3)
Employer contributions	15.9	17.0	17.0
Unfunded pension payments	0.2	0.2	0.2
Return on pension scheme assets	15.2	10.5	10.5
Interest on pension scheme liabilities	(24.1)	(19.1)	(19.0)
Net pension scheme costs	(26.8)	(35.3)	(35.8)
Actual return less expected return on pension scheme assets	(18.4)	26.4	27.8
Experience gain / (losses)	(76.6)	0.6	(2.0)
Change in demographic assumptions	-	23.4	-
Changes in assumptions underlying the present value of liabilities	405.2	56.0	51.4
Other actuarial gains / (losses)	-	3.1	-
Actuarial gains/(losses) recognised in the CSoCI	310.2	109.5	77.2
Net charge to the CSoCI	283.4	74.2	41.4

Note: CSoCI - Consolidated Statement of Comprehensive Income

(d) Asset allocation

The allocation of the scheme's assets at 31 March is as follows:

Employer asset share - bid value	2023		2022 Revised		2022 I Original	
	£m	Per annum	£m	Per annum	£m	Per annum
Equities	341.0	58.7%	347.1	59.2%	345.3	59.2%
Cash	4.2	0.7%	8.1	1.4%	8.0	1.4%
Infrastructure	77.6	13.3%	71.7	12.2%	71.3	12.2%
Absolute Return Portfolio	158.5	27.3%	159.5	27.2%	158.6	27.2%
Total assets	581.3	100.0%	586.4	100.0%	583.2	100.0%

(e) Movement in the present value of scheme liabilities

Changes in the present value of the scheme liabilities over the year are as follows:

Reconciliation of opening and closing balances of the present value of the defined benefit liability	2023 £m	2022 Revised £m	2022 Original £m
Opening defined benefit liability	(935.3)	(969.9)	(969.9)
Current service cost	(31.9)	(39.2)	(39.8)
Interest cost	(24.1)	(19.1)	(18.8)
Experience loss / (gain) on defined benefit obligation	(76.6)	0.6	(2.0)
Change in demographic assumptions	-	23.4	-
Change in financial assumptions	405.0	55.9	51.4
Losses on curtailments	(1.6)	(4.3)	(4.3)
Liabilities extinguished on settlements	-	-	-
Estimated benefits paid net of transfers in	22.7	22.2	22.2
Contributions by scheme participants	(5.3)	(5.2)	(5.2)
Unfunded pension payments	0.2	0.2	0.2
Closing defined benefit liability	(646.9)	(935.4)	(966.2)

(f) Movement in the scheme net liability

The net movement in the scheme liabilities over the year are as follows:

Reconciliation of net defined benefit liability	2023 £m	2022 Revised £m	2022 Original £m
Deficit at the beginning of the year	(349.0)	(423.1)	(424.4)
Current service cost	(31.9)	(39.2)	(39.8)
Net interest	(8.9)	(8.6)	(8.5)
Settlements and curtailments	(1.6)	(4.3)	(4.3)
Other finance expenses	(0.5)	(0.5)	(0.4)
Employers contributions	15.9	17.0	17.0
Unfunded pension payments	0.2	0.2	0.2
Actuarial gains/(losses)	310.2	109.5	77.2
Deficit at the end of the year	(65.6)	(349.0)	(383.0)

(g) Movement in the present value of scheme asset

Changes in the fair value of the scheme assets over the year are as follows:

Reconciliation of opening and closing balances of th value of scheme assets	2023 £m	2022 Revised £m	2022 Original £m
Opening fair value of scheme assets	586.4	546.8	545.5
Interest on assets	15.2	10.5	10.4
Return on assets less interest	(18.4)	26.4	27.7
Actuarial losses	-	3.1	-
Administration expenses	(0.4)	(0.4)	(0.4)
Contributions by employer including unfunded	16.1	17.2	17.2
Contributions by scheme participants	5.3	5.2	5.2
Estimated benefits paid net of transfers in and including unfunded	(22.9)	(22.4)	(22.4)
Settlement prices paid	-	-	-
Closing value of scheme assets at end of period	581.3	586.4	583.2

Changes in financial assumptions

In 2022/23, City of London defined benefit pension scheme was affected by a change in financial assumptions, which led to a decrease in the overall pension liability of £405.0m. The change in financial assumptions was from an increase in the discount rate from 2.6% at 31 March 2022 to 4.8% at 31 March 2023 which has decreased the present value of liabilities in the independent consulting actuary's (Barnett Waddingham LLP) financial assumptions.

(h) Historical information – Amounts for the current and previous periods

The following City's Cash share of pension liabilities for 2019-2023 have been recognised under the "Actuarial gains and losses on defined benefit pension scheme" heading within the Consolidated Statement of Comprehensive Income:

	2023 £m	2022 Revised £m	2022 Original £m	2021 £m	2020 £m	2019 £m
Present value of defined benefit liability	(646.9)	(935.4)	(966.2)	(723.4)	(747.4)	(747.4)
Fair value of scheme assets	581.3	586.4	583.2	431.0	455.6	455.6
Deficit in the scheme	(65.6)	(349.0)	(383.0)	(292.4)	(291.8)	(291.8)
Experience adjustments on scheme liabilities	76.6	0.6	2.0	9.5	(37.3)	-
Percentage of scheme liabilities	(11.8%)	(0.1%)	(0.2%)	(1.0%)	3.8%	0.0%
Experience adjustments on scheme assets	(18.4)	26.4	26.4	107.3	(26.4)	21.4
Percentage of scheme assets	(3.2%)	4.5%	4.5%	19.7%	(4.8%)	4.7%
Cumulative actuarial gains and losses	227.5	(82.7)	(82.7)	(158.5)	(61.4)	(73.0)

The cumulative gains and losses in the table above start from 1 April 2005.

(i) Sensitivity analysis

The below table listed City's Cash share of the impact on its pension liabilities as a result of changing in key assumptions whilst holding other assumptions constant.

Note: PV – present value

		£m	£m	£m
		0.1%	0.0%	-0.1%
Adjustment to discount rate	PV of total liability	636.5	646.9	657.5
	Projected service cost	12.2	12.6	12.6
Adjustment to long-term	PV of total liability	647.6	646.8	646.1
	Projected service cost	12.6	12.6	12.6
Adjustment to pension	PV of total liability	656.9	646.9	637.1
	Projected service cost	13.1	12.6	12.2
		+ 1 year	None	- 1 year
Adjustment to mortality age	PV of total liability	672.3	646.9	622.5
	Projected service cost	13.1	12.6	12.2

(j) Projected pension expense for the year to 31 March 2023

The below table show City's Cash share of projected pension expenses. No allowance has been made for the costs of any early retirements or augmentations which may occur over the year and whose additional capitalised costs would be included in the liabilities. As it is only an estimate, actual experience over the year may differ. No balance sheet projections have been provided on the basis that they will depend upon market conditions and the asset value of the scheme at the end of the following year.

	Projected Year to 31 March 2024	Projected Year to 31 March 2023 Revised	Projected Year to 31 March 2023 Original
	£m	£m	£m
Service cost	12.6	30.8	10.6
Net interest on the defined liability	2.8	8.9	9.8
Administration expenses	0.5	0.5	0.4
Total expense	15.9	40.2	20.8
Employer contributions	15.1	14.6	14.9

19. Capital and Reserves

	Balance at 1 April 2022 Restated	Additions / income	Disposals / expenditure	Depreciation / amortisation	Unrealised Gains / (Losses)	Transfers	Balance at 31 March 2023
	£m	£m	£m	£m	£m	£m	£m
Operational Capital	296.3	41.8		(8.3)			329.8
Heritage Assets Reserve	181.8	0.2					182.0
Income Generating Fund:							
Investment Properties	337.0	85.6		(3.9)			418.7
Non-Property Investments	1,174.7	17.2	(153.6)		(0.4)		1,037.9
Revaluation Reserve - Investment Properties	1,803.2		(64.6)		(216.2)		1,522.4
Income Generating Fund	3,314.9	102.8	(218.2)	(3.9)	(216.6)	-	2,979.0
Working Capital Fund	(149.6)		(0.4)				(150.0)
Loan Fund	(449.0)						(449.0)
Pension Reserve	(349.0)	(26.8)			310.2		(65.6)
Total Capital and Reserves	2,845.4	118.0	(218.6)	(12.2)	93.6	-	2,826.2

Notes to capital and reserves:

- Operational Capital reflects the operational assets from the Statement of Financial Position.
- Heritage Asset Reserve reflects the heritage assets from the Statement of Financial Position.
- Income Generating Fund comprises the asset values of investment properties and non-property investment assets, which generate the income to fund City's Cash activities and services.
- Working Capital Fund reflects the net current assets, long-term debtors and provisions for liabilities and finance leases from the Statement of Financial Position.
- Loan Fund reflects the long-term loans from the Statement of Financial Position.
- The City of London Corporation manages and funds ten registered charities (listed on page 13) which are consolidated within City's Cash accounts. Total funds of the charities amount to £66.3m (2021/22: £63.6m), comprising unrestricted funds of £30.0m (2021/22: £28.7m), restricted funds of £1.3m (2021/22: £0.3m) and endowment funds of £35.0m (2021/22: £34.6m). Restricted and endowed funds include income that is subject to specific restrictions imposed by the donor. These funds are included as part of working capital funds reserves, however £35.0m of the endowment funds have been classified as income generating fund non-property investments reserves. Further details can be found in the separately published accounts of each charity, which are filed with the Charity Commission and can be viewed at: https://www.gov.uk/government/organisations/charity-commission.

20. Notes to the consolidated statement of cash flows

(a) Reconciliation of operating surplus to net cash flow provided by / (used in) operating activities

	2022/23	2021/22
	£m	£m
Operating (deficit) / surplus for the reporting period	(335.3)	95.2
Adjustments for:		
Depreciation and amortisation charges	12.2	11.5
Write-off abortive heritage asset costs capitalised	-	-
Net pension scheme costs	26.8	35.8
Losses on disposal of property investments	64.6	-
(Gains) / losses on property investments	216.3	(124.2)
(Gains) / losses on non-property investments	(3.9)	(69.0)
Net dividends, interest and rents from investments	(66.0)	(65.4)
Decrease / (increase) in debtors	5.7	2.7
Increase in creditors falling due within one year	7.9	12.1
Release of deferred income	(0.4)	(0.4)
(Decrease) / increase in provision	5.4	(1.4)
Net cash used in operating activities	(66.7)	(103.1)

(b) Cash flows from financing activities

	2023 £m	2022 £m
New loans	-	200.1
Repayment of loans	-	-
Loan interest and transaction costs	(10.5)	(9.2)
Total	(10.5)	190.9

(c) Analysis of changes in net debt activities

	At 1 Apr 2022 £m	Cash flows £m	At 31 Mar 2023 £m
Cash and cash equivalents	20.1	8.7	28.8
Borrowings			
Debts due within one year	-	-	-
Debts due after one year	(449.0)	-	(449.0)
Finance Leases	(2.4)	-	(2.4)
Total net debt	(431.3)	8.7	(422.6)

21. Financial commitments

The material contractual capital commitments are as follows:

	Consol	idated
	2023	2022
	£m	£m
Contracted for but not provided for contract commitments (a)	22.3	5.9
Total	22.3	5.9

Notes:

- a. The contractual commitment of £22.3m for 2023 relates to the following:
 - i. The refurbishment of 213-215 Tottenham court Road: £2.7m.
 - ii. Barking Reach Power station work: £18.0m.
 - iii. Smithfield Annexe Refurbishment: £1.6m.
- b. City's Cash has no material commitments under operating leases.
- c. The City Corporation has agreed a £50.0m contribution to Crossrail from City's Cash subject to the completion of the works; the exact payment date has yet to be agreed. The agreement with Crossrail is an executory contract and therefore outside the scope of FRS102. An executory contract is a contract under which neither party has performed any obligations or both parties have partially performed their obligations to an equal extent.

22. Related party transactions

All Members of the Committees governing funds and activities consolidated into City's Cash are appointed by the City Corporation to act on its behalf. The City Corporation also employs all staff. The costs of those staff employed directly on City's Cash activities are allocated to those activities accordingly. City's Cash is required to disclose information on related party transactions with bodies or individuals that control or have significant influence over its funds and activities or be controlled or influenced by it.

The City Corporation provides support services for the activities undertaken by each of its funds. These support services include management, surveying, financial, banking, legal and administrative services. Where possible support service costs are allocated directly to the funds concerned. For those costs that cannot be directly allocated, apportionments are made between the City Corporation's funds on the basis of time spent. Premises costs are apportioned on the basis of areas occupied by services.

With regard to banking services, the City Corporation allocates all transactions to City's Cash at cost and credits or charges interest at a commercial rate.

The City Corporation also provides the above services to a number of charities. The cost of these services is borne by City's Cash in relation to most of these charities. A list of charities managed by the City Corporation is available on request from the Chamberlain by email: CHBOffice-BusinessSupport@cityoflondon.gov.uk.

City's Cash initially bears the full costs of corporate capital projects with the City's other funds, City Fund and Bridge House Estates, reimbursing their shares of expenditure in the years in which costs are accrued. Transactions are undertaken by City's Cash on a normal commercial basis in compliance with the City's procedures irrespective of any possible interests.

As a matter of policy and procedure, the City of London Corporation ensures that Members and officers do not exercise control over decisions in which they have an interest.

Standing Orders

The City of London has adopted the following Standing Order in relation to declarations of personal and beneficial interests:

"If a matter for decision is under consideration by the Court, or any Committee thereof, in which a Member has a personal interest, he must declare the existence and nature of his interest in accordance with the Code of Conduct."

Disclosure

Members are required to disclose their interests and these can be viewed online at: http://democracy.cityoflondon.gov.uk/mgMemberIndex.aspx?bcr=1.

Members and Chief Officers have been requested to disclose related party transactions of £10,000 or more, including instances where their close family has made transactions with the City's Cash.

Disclosures relate to both 2022/23 and 2021/22 unless otherwise stated.

During 2022/23 the following transactions have been disclosed. This is where Members held positions of control or significant influence in related parties to City's Cash are:

Related party	Connected party	2022/23 £000	2021/22 £000	
Christ's Hospital	Three Members were nominated by the City Corporation to the Council of Christ's Hospital and one member is a Governor on the Board	80	80	Annual Grant received by City's Cash
City & Guilds London	The City Corporation nominated three Members to the City & Guilds London Institute, which leases premises for which rent and service charges were received	(179)	-	Rent and service charges received by City's Cash
City of London Academy Shoreditch Park	A Member was a Governor at City of London Academy Shoreditch Park	129	140	Grant received from City's Cash for Disadvantaged pupils
City of London Academies Trust	The City Corporation nominated one Member to the Board of Governors of the City of London Academies Trust (2020/21: The City Corporation nominated five Members to the Board of Governors of the City of London Academies Trust)	488	611	Grant funding received from City's Cash
City of London Reserve Forces & Cadets Association	One Member is an Executive Committee member and The City Corporation nominated two Members to the City of London Reserve Forces & Cadets Association	49	21	Grant funding received from City's Cash
Companies leasing market premises	A Member was a shareholder and / or managing director of companies leasing market premises for which rent and service charges were received	-	(167)	Rent and service charges received by City's Cash
Companies leasing market premises	Another Member was a director of a company leasing market premises for which rent and service charges were received	-	(254)	Rent and service charges received by City's Cash
Companies leasing market premises	Another Member was a director of a company leasing market premises for which rent and service charges were received	-	(83)	Rent and service charges received by City's Cash
Companies leasing market premises	Another Member was a director of a company leasing market premises for which rent and service charges were received	-	(12)	Rent and service charges received by City's Cash

Related party (continued)	Connected party (continued)	2022/23	2021/22	Detail of transaction (continued)
		£000	£000	
DLA Piper UK LLP	A member is a consultant to DLA Piper UK LLP, another member is an equity partner	-	13	Professional fee paid by City's Cash
·	A member is a consultant to DLA Piper UK LLP, another member is an equity partner	(39)	(30)	Venue hire charge paid to City's Cash
LTD	A Member is a Shareholder and Director and his Son is the Managing Director. The Company holds a lease in the Smithfield Market	(182)	-	Rent and service charges received by City's Cash
George Abrahams Group	A Member is a Managing Director	(267)	-	Rent and service charges received by City's Cash
Gresham College Council	The City Corporation nominated four Members to the Gresham College Council	405	752	Grant funding received from City's Cash
Guild Church Council of St. Lawrence Jewry	The City Corporation nominated three Members to the Guild Church Council of St. Lawrence Jewry and four other Members declared places on the Council	108	100	Grant funding received from City's Cash
•	Sixteen Members were nominated by the City Corporation and sit as part of the governance structure of The Honourable The Irish Society and one Member is a Deputy Governor (until 9th March 2023)	30	30	Grant funding received from City's Cash
,	A Member was a vice president of the school and three other members were on the school court	716	454	Grant funding received from City's Cash
London Council LTD	A Member is a Director	(1,353)	-	Rent and Interest received by City's Cash
London Metropolitan University	A Member is the Chair	(3,520)	-	Rent and Hire Fees received by City's Cash
Market Provisions (Smithfield) LTD	A Member is the Managing Director	(87)	-	Rent and service charges received by City's Cash
Lord Mayor's Show Limited	Six Members and two Chief Officers were directors to the Lord Mayor's Show Ltd (2020/21: Seven Members and a Chief Officer were directors of the Lord Mayor's Show Ltd)	-	(29)	Payments received by City's Cash for services provided
Museum of London	One member appointed as a Member of the Board of Governors and the City Corporation nominated three Members to the Museum of London	258 / (63)	247	Grant funding received from City's Cash; Income to City's Cash for services rendered

Related party (continued)	Connected party (continued)	2022/23 £000	2021/22 £000	
Pension Insurance Corporation	A Member is a Shareholder	1,053	-	CC PP Borrowing Interest
Phoenix Group Holdings Plc	A Member is a Chairman and Shareholder (on Sabbatical until 01/12/2023)	(140)	-	Rent and service charges received by City's Cash
The Royal Society of St George	A Member is a Council member	(140)	-	Rent and service charges received by City's Cash
The CityUK	A member sits on the Board and Council (2020/21: Three Members were also members of this organisation)	-	500	Grant funding received from City's Cash
Wellington Trust	A Member is a Trustee & Director	-	106	Management fees paid by City's Cash

The following transactions have been disclosed where Members have declared an interest in parties that have transactions with the City's Cash during 2022/23.

Related party	Connected party	2022/23 £000	2021/22 £000	
Companies leasing premises	A Member's spouse was a shareholder of a company which leases premises for which rent and service charges were	-	(415)	Rent and service charges received by City's Cash
Gardiner & Theobold	A Member was employed by the company as property adviser to the Gidlers company for which rent was received	(2,377)	(1,508)	Rent and service charges received by City's Cash
London Borough of Lambeth	A Member was a Head of Treasury & Pensions in London Borough of Lambeth for which fees was received	-	(40)	Payments received by City's Cash for subscription
Phillips & Leigh	A Member's spouse was a practice manager at Phillips & Leigh for which rent and service charges were received	(28)	(92)	Rent and service charges received by City's Cash
P J Martinelli LTD	A Member's spouse is a shareholder in the Limited Company	(445)	-	Rent and service charges received by City's Cash
PricewaterhouseCoopers LLP	A Member was employed by PWC who carried our various work for which fees were charged	-	30	Payments from City's Cash for various advisory work
University of East Anglia	A Members was on the advisory board of the university for which fees were received	-	(62)	Payments received by City's Cash for services provided

23. Contingent Liabilities


City's Cash notes contingent liabilities in relation to its fully consolidated subsidiary, Barking Power Limited. The company has obligations to landowners under the terms of land ownership of the site formerly occupied by Barking Reach Power Station. These obligations include off-site infrastructure remediation, subject to the intention to develop and granting of planning permission to applicable landowners. The existence and timing of these liabilities is uncertain because they depend on the future actions of external landowners and planning authorities. The value of the liabilities cannot be reliably estimated because of the number of landowners and uncertainty associated with the scope and timing of any future off-site infrastructure remediation works.

24. Post Balance Sheet Events

There are no material post balance sheet events.

25. Approval of the Financial Statements

The City's Cash Accounts were approved for issue by the Chamberlain on XX February 2024. Events after the balance sheet date and up to XX February 2024 have been considered in respect of a material effect on the financial statements. Events taking place after this date are not reflected in the financial statements or notes.



Bridge House Estates – The City of London is the sole trustee of Bridge House Estates, which reaches out across London in many important and diverse ways. This includes its grant-making operation, City Bridge Trust, but the core business of the charity, for many centuries, has been looking after its bridges. Bridge House Estates in some cases built, and now maintains, five of the bridges that cross the Thames into the City of London – London Bridge, Blackfriars Bridge, Southwark Bridge, Tower Bridge and the Millennium Footbridge. The maintenance and replacement of these bridges remains the prime objective of this long-standing charity.

City Fund – This Fund meets the cost of the City of London's local authority, police authority and port health authority activities. The Fund generates rental and interest income to help finance these activities. In addition, in common with other local authorities, it receives grants from central government, a share of business rates income and the proceeds of the local council tax.

Creditors – Individuals or organisations to which City's Cash owes money at the end of the financial year.

Current asset – An asset which will be consumed or cease to have value within the next accounting period; examples are stock and debtors.

Current liability – An amount which will become payable or could be called in within the next accounting period; examples are creditors and cash overdrawn. Current service cost (pensions) The increase in the present value of a defined benefit scheme's liabilities expected to arise from employee service in the current period.

Curtailment (pensions) – For a defined benefit scheme, an event that reduces the expected years of future service of present employees or reduces for a number of employees the accrual of defined benefits for some or all of their future service.

Curtailments include:

a) Termination of employees' services earlier than expected, for example as a result of discontinuing an activity.

b) Termination of, or amendment to, the terms of a defined benefit scheme so that some or all future service by current employees will no longer qualify for benefits or will qualify only for reduced benefits.

Debtors – Individuals or organisations that owe City's Cash money at the end of the financial year.

Deferred income – Money received for goods / services which have not yet been delivered.

Defined benefit scheme – A pension or other retirement benefit scheme other than a defined contribution scheme. Usually, the scheme rules define the benefits independently of the contributions payable, and the benefits are not directly related to the investments of the scheme. The scheme may be funded or unfunded.

Defined contribution scheme – A pension or other retirement benefit scheme into which an employer pays regular contributions fixed as an amount or as a percentage of pay and has no legal or constructive obligation to pay further contributions if the scheme does not have sufficient assets to pay all employee benefits relating to employee service in the current and prior periods.

Depreciation – The loss in value of an asset due to age, wear and tear, deterioration or obsolescence.

Expected rate of return on pensions assets – For a funded defined benefit scheme, the average rate of return, including both income and changes in fair value but net of scheme expenses, expected over the remaining life of the related obligation on the actual assets held by the scheme.

Experience gains or losses – In pensions accounting, the element of actuarial gains and losses that relates to differences between the actual events as they have turned out and the assumptions that were made as at the date of the earlier actuarial valuation.

Fair value – Fair value is generally defined as the amount for which an asset could be exchanged, or a liability settled, between knowledgeable, willing parties in an arm's-length transaction.

Finance lease – A contract or part of a contract that conveys the right to control the use of an asset for a period of time in exchange for consideration.

Goodwill – The purchase goodwill is gain from the land value of the power station sites, which has unlimited useful economic life, FRS102 require this kind of goodwill to be amortised over 10 years, which is the maximum useful economic life of these assets under FRS102.

Gross value added (GVA) – Regional gross value added using production and income approaches. Regional gross value added is the value generated by any unit engaged in the production of goods and services.

Heritage assets – A tangible asset with historical, artistic, scientific, technological, geophysical or environmental qualities that is held and maintained principally for its contribution to knowledge and culture.

Impairment – A reduction in the value of an asset below its carrying amount on the balance sheet.

Income Generating Fund – comprises the asset values of investment properties and non-property investment assets, which generate the income to fund City's Cash activities and services.

Intangible assets – A non-physical item where access to future economic benefits is controlled by the local authority. An example is computer software.

Pensions interest cost – For a defined benefit scheme, the expected increase during the period in the present value of the scheme liabilities because the benefits are one period closer to settlement.

Investment properties – Interest in land or buildings that are held for investment potential.

Local Government Pension Scheme (LGPS) – this is one of the largest pension schemes in the UK. The City of London Corporation's defined benefit pension scheme for non-teaching staff is part of the LGPS.

Net current replacement cost – The cost of replacing a particular asset in its existing condition and in its existing use.

Net realisable value – The open market value of an asset in its existing use (or open market value in the case of non-operational assets) less the expenses to be incurred in realising the asset.

Operational Capital Fund – Reflects the Statement of financial position for operational assets.

Past service cost (pensions) – For a defined benefit scheme, the increase in the present value of the scheme liabilities related to employee service in prior periods arising in the current period as a result of the introduction of, or improvement to, retirement benefits.

Projected unit method – An accrued benefits valuation method in which the scheme liabilities make allowance for projected earnings. An accrued benefits valuation method is a valuation method in which the scheme liabilities at the valuation date relate to:

- a) The benefits for pensioners and deferred pensioners (i.e. individuals who have ceased to be active members but are entitled to benefits payable at a later date) and their dependants, allowing where appropriate for future increases.
- b) The accrued benefits for members in service on the valuation date. The accrued benefits are the benefits for service up to a given point in time, whether vested rights or not. Guidance on the projected unit method is given in the Guidance Note GN26 issued by the Faculty and Institute of Actuaries.

Provision – An amount set aside in the accounts for liabilities of uncertain timing or amount that have been incurred. Provisions are made when:

- a) The City of London has a present obligation (legal or constructive) as a result of a past event.
- b) It is probable that a transfer of economic benefits will be required to settle the obligation.
- c) A reliable estimate can be made of the amount of the obligation.

Revaluation Reserve – Represents increases in valuations of assets since 1 April less amounts written off due to the 'additional depreciation' (including impairment due to consumption of economic benefit) arising because property, plant and equipment are carried at a revalued amount rather than historic cost. It can also include reductions in values to investment properties where the reductions are not considered to be permanent.

Revenue expenditure – The day to day running costs relating to the accounting period irrespective of whether or not the amounts due have been paid. Examples are salaries, wages, repairs, maintenance and supplies.

Scheme liabilities – The liabilities of a defined benefits pension scheme for outgoings due after the valuation date. Scheme liabilities measured using the projected unit method reflect the benefits that the employer is committed to provide for service up to the valuation date.

Working Capital Fund — Reflects the Statement of Financial Position for net current assets, long-term debtors and provisions for liabilities and finance leases.

